Baum Tools Unlimited Inc. 50th Anniversary Edition

VOLKSWAGEN-AUDI TOOL CATALOG 2009













BAUM TOOLS Our Next Generation (BAUM TOO) **European Hand Scan Tool Has Arrived**

Now get high end German and Swedish proprietary coverage also get proprietary Asian and Domestic ALL IN ONE TOOL

Proprietary Coverage ~EUROPEAN CARS

MERCEDES BENZ

BMW

VOLKSWAGEN

AUDI

VOLVO

~ASIAN CARS

TOYOTA/ LEXUS HONDA/ACURA NISSAN/ INFINITI MITSUBUSHI MAZDA **SUBARU** HYUNDAI KIA SUZUKI ISUZU

DAIHATSU DAEWOO

~AMERICAN CARS

GM, FORD, CHRYSLER OBDII AND EOBDII/III **COMPLIANT**

Makes Complicated CAN systems Easy to Diagnose

#DS2020 complete Scan Tool with 4 channel lab scope



VAG Software Version 2.25 just released. Covering all VW/+AG systems

#DS2021 Complete Scan Tool



A POWERFUL DIAGNOSTIC TOOL THAT'S SIMPLE TO USE & EASY TO UNDERSTAND

Comes with complete International coverage

Technical Support

- Free hardware Start-up Support available by phone 8:00am-6:00pm EST
- Advanced Technical Help of German and Swedish auto repair. Pay as you go by phone
- European car specific professional support group. Almost exclusively European specialists
- Help is just a phone call away.

APPLY FOR THE BAUM TOOLS CREDIT CARD TODAY

800-519-6049



941-927-1414 ltnl' 941-927-1612 Fax

www.baumtools.com / sales@baumtools.com



Available Exclusively from Baum Tools with EDR-TECH support.

GO THE RIGHT ROUTE

A VAG Specific Software for Diagnosis, Coding and Programming

An Affordable Diagnostic System Providing On-Screen Freeze-Frame Data, Live Data Graphing, Printing & Archiving, & C.A.N. Systems Accessibility. Current Support for BMW, J2534 Pass-Thru Programming other makes coming soon.



PCPT- Includes resident software for most diagnostic and coding jobs.

Volkswagen / Audi

BMW
Mercedes Benz
Volvo
OBD-II
Porsche coming soon

The VAG software allows the professional technician to perform most of the functions of the OEM diagnostc and programming tool.

Software Features

- Quick Test, Reset, and Print results of control module Querie
- Graphing/Drive Test Monitoring of Live Data
- Print any diagnostic screen
- Express Updates with a click of the mouse so you can update your software 24/7
- Same day Software Activation for upgrades

WITH THE PRICE OF LAPTOPS DROPPING AND THE AVAILABILITY OF REPAIR INFORMATION MOSTLY IN ELECTRONIC FORM THE PCPT IS THE LOGICAL CHOICE FOR THE REPAIR SHOP.

APPLY FOR THE BAUM TOOLS CREDIT CARD TODAY.



800-519-2567

www.baumtools.com



Volkswagen Audi software for **DS2020, DS2021 and PCPT** covers Diagnostic Trouble Code (read and clear), Data Stream/Data Blocks, Basic Settings, Adaptation, Activation, Single Data Read, Login ECU, Coding ECU, ECU ID, Readiness and Service Reset on these systems

these systems	
01 ENGINE	76 PARKING AID
11 ENGINE 2	07 CONTROL HEAD
21 ENGINE 3	17 DASH PANEL INSERT
31 ENGINE OTHER	27 INSTRUMENTS
41 DIESEL PUMP	37 NAVIGATION
51 ELECTIC DRIVE	47 SOUND SYSTEM
61 BATTERY REGULATOR	57 TV TUNER
71 BATTERY CHARGER	67 LANGUAGE CONTROL
02 GEARBOX ELECTRONICS	77 TELEPHONE
12 CLUTCH	08 HEATING/AC CONTROL
22 4 WHEEL DRIVE ELECTRONICS	18 AUXILIARY HEATING
32 DIFFERENTIAL LOCKS	28 HVAC REAR
42 DOOR ELECTRONICS DRIVER	38 ROOF ELECTRONICS
52 DOOR ELECTRONICS PASS	48 SEAT, REAR DS
62 DOOR REAR LEFT	58 AUXILIARY FUEL TANK
72 DOOR REAR RIGHT	68 WIPERS
03 ABS	78 SLIDE DOOR RIGHT
13 DISTANCE CONTROL	09 ELECTRONIC CU
23 BRAKE BOOSTER	19 DATA BUS DIAGNOSTIC INTERFACE
43 BRAKE ASSIST	29 LEFT LIGHT CONTROL
53 PARKING BRAKE	39 RIGHT LIGHT CONTROL
63 ENTRY ASSIST DRIVER	49 AUTOMATIC LIGHTING SWITCH
73 ENTRY ASSIST PASSENGER	59 TOW PROTECTION
14 WHEEL DAMPING ELECTRONICS	69 TRAILER CONTROL
24 DRIVE SLIP CONTROL	1C POSITION SENSING
34 SELF LEVELING SUSPENSION	0D SLIDE DOOR LEFT
44 STEEING ASSISTANCE	1D DRIVER IDENTIFICATION
54 REAR SPOILER	2D INTERCOM
64 STABLIZERS	3D SPECIAL FUNCTION
05 ACC/START AUTHORIZATION	4D DATA TRANSFER
15 AIRBAG	7D AUX. HEATER
25 IMMOBILIZER	0E MEDIA PLAYER 1
35 CENTRAL LOCKING	1E MEDIA PLAYER 2
45 INTERIOR SCANNING	2E MEDIA PLAYER 3
55 HEADLIGHT RANGE CONTROL	3E MEDIA PLAYER 4
65 TYRE PRESSURE MONITORING	4E CONTROL HEAD RR
75 EMERGENCY CALL MODULE	5E CONTROL HEAD DOOF
06 SEAT MEMORY PASSENGER	6E CONTROL HEAD ROOF
16 STEEING WHEEL ELECTRONIC	7E CONTROL HEAD DASH
26 ELECTRIC ROOF CONTROL	0F DISITAL RADIO
36 DRIVER'S SIDE SEAT ADJUSTMENT	1F SAT. TUNER

2F DIGITAL TV

4F CENTRAL ELECTRONICS II

46 CENTRAL MODULE CONVENIENCE SYS.

66 SEAT/MIRROR ADJUSTER

56 RADIO

Pump Düse Diesel Timing Tool Kit





NOW YOU CAN WORK ON THE #1 GREEN CAR IN THE USA.

#AS4840

Comprehensive kit for locking pumps, cams and pulleys during belt tensioning or adjusting and aids in setting timing.

Audi: A3,A4,S4,Cabriolet **Volkswagen:** Golf,Jetta,Golf Plus,Passat,Beetle, Touran,Sharan, Caddy,Transporter.

Engines: 1.9Tdi,2.0 Sdi & Tdi PD Diesel Engines

In North America, the Volkswagen Jetta, Golf, and New Beetle TDI 2004-2008 are Mk4 Pumpe Düse.

Gas & Diesel Locking Kit



#AS4740

Comprehensive kit for locking pumps, cams and pulleys during belt tensioning or adjusting and aids in setting timing. Includes: #2064, #2065A, #3359, #3366, #3418, #T10092, #T40011 & #V159.

SUPPORT SLEEVES & PIN SET



#AS4741

Use to support front end when removing or installing the lock carrier on the hood. Includes VW #3369 & #3411

AUDI - A4, A6, A8 AVK

Engine Twin Camshaft Timing Belt Tensioner and Valve Timing Tool Kit



#AS4808 Retainer is also used for Valve Timing (chain in head) on V6 2.4/2.7/2.8 & 1.8T 4 cyl. Engines:



AUDI CAMSHAFT ALIGNMENT TOOLS



Twin Camshaft Holder



#3243 - Camshaft Holder Audi V6 2 Valve 1994-97

Use to align camshafts at TDC during timing belt changes or cylinder head reassembly. Use with #T10060A and #3242.

Audi 90, A4, A6 Engine: AFC

Twin Camshaft Holder



#T40005 - Camshaft Holder - V8 8/99 - 2006

Use to lock camshafts relative to each other when replacing belts, tensioners or when removing crank bolts. AUDI A6, 4.2L, V8

Audi A6, A8

Engines AKB, AUX, AYS, ART, AWN, BBD, BCY & BFM, 1998-2003

OIL SERVICE TOOLS KIT



Includes: 27mm, 32mm 36mm

#B1407

32mm Passat, Audi (VAG recommends a strap filter remover) VW 1.8, 1.9tdi, 2.0 & 2.5L use #3417

Twin Camshaft Holder



#3391 - Camshaft Holder - V6 5 Valve 1998-2005

Holds camshaft at TDC during reassembly and timing V6 5 valve engines.. Use with #T10060A and #3242. See #3243 for V6 2 valve engine.

Audi A4, A6, VW Passat Engines: AHA, ATQ, APB & BEL

CAMSHAFT ADJUSTMENT GAUGE KIT - 3.0L V6



#AS4940

Use to lock and hold camshafts when adjusting the left and right camshafts.Inludes #T40030, #T40011, #T40026, #T10020 and #T40028

AUDI - A4, A6, A8 2000-2007 Engine: AVK

SUPPORT SLEEVES & PIN SET



#AS4741

Use to support front end when removing or installing the lock carrier on the hood. Includes VW #3369 & #3411.

AUDI - A4, A6, A8 AVK



Timing Belt Tension Cam Service Tools





Belt Tension Tester - #AS4395A

Universal application identifies proper belt tension. Allows testing

- of belts to determine whether
- replacement is necessary or new belt tension is correct.





Cam Counterholding Tool #AS4844

Used to turn crankshaft when checking timing. Also used to counterhold oil pump and camshaft chain sprocket. Same as VW #T10172

Camshaft Sprocket Puller



#T40001

Use this special puller to remove the camshaft sprockets on a variety of VW and Audi camshafts. Includes 17mm and 23mm pulling arms. Same as #T40001. Replaces #3032.

VW & Audi Engines: AEB, AHA, AKB, ALH, APB, APH, ART, ATC, ATQ, ATW, AUM, AUX, AUG, AWD, AWM, AWN, AWP, AWV, AWW, AYS, BBD, BCY. BFM

BELT TENSION PIN WRENCH

- #V159

Use to adjust tensioner on models with small pulley (early type). See pin wrench #3387 for later large pully type. Engines 1982-1997.



Belt Tension Pin Wrench - #3387

Use to adjust tensioner on models with large pulley (later type). See pin wrench #V159 for early small pullely type. 1.8 and 3.0L enaines.



BELT TENSION PIN SOCKET - #T40009

Use to set belt tension on late model V6 and V8 engines. Use with torque wrench VAG1410 and VAS5122.

Audi - A6 & A8

Engines: AKB, AUX, AYS, ART, AWN, BBD,

BCY, BFM

Cam Chain Tensioner Retainer - #3366

Use to holdthe chain and tensioner in position during assembly and disassembly.

AUDI - AEB, AHA, AKB, AMB, AMU, APB, ART, ATC, ATQ, ATW, AUX, AWM, AWN, AWP, AYS, BBD, BCY, BEA, BEL, BFM

VW - AAA, AEB, AHA, APH, ATW, ATQ, AUG, AWM, AWP, AWV, BKF, BNU



Viscosity Fan Wrench - #3312

Use to loosen and tighten viscosity fan clutch.

AUDI - A4, A6, A8

VW - Passat

Engines: AHA, ATQ, AKB, AUX, AFC, AYS, AEW, APB, AVK, ART,

AWN



Coolant Pump Wrench - #VAG1590

Use to loosen and tighten bolts on coolant pump pulley.

VW - Golf, Jetta, GTI, Passat Engines: AAA, ACC.

Ribbed Belt Tensioning Wrench - #3299

Use to hold V belt tension when removing and installing V-belt.

VW - Golf, Jetta, GTI, T4 1991-1999 Audi - A6

Engines: 1Z, AAB, AAZ, AAF, ABA, ACC, ACU, ACV, AHU, AVK



Use to remove and install the viscous clutch on radiator fan and central hydraulic pump pulley.

VW - Passat

Engines: AHA, ATQ, AKB, AUX, AYS, AEW, APB, AVK, ART, AWN, BCY, BFM, BKH





Wheel Bearing Removal & Installing



The B90K is a press kit that REMOVES and INSTALLS front wheel bearing with the spindle ON THE CAR. Saves Time and Makes Money. No need for realignment. Our Best Coverage Yet Use with #B90/3 or #B234M for ABS equipped models

#B90K

Covers:

- Mercedes
- BMW
- VW/ Audi
- Toyota/Lexus
- Porsche
- Nissan/Infinity
 Volvo
- Honda/Acura
- Other Asian Makes
- Domestic

FRONT WHEEL HUB **PULLER** #B90/3



On the car press kit removes the installs hub. Not for ABS equipped models

WHEEL BEARING KIT

FOR TOUAREG

#T10205T

Press Piece sizes:

OD	ID
55mm	38mm
59mm	29mm
63mm	33.5mm
66mm	36mm
70mm	34mm
71.5mm	41.4mm
73mm	40mm
73mm	37mm
74.8mm	38.8mm
77.5mm	39mm
81.5mm	42mm
83.4mm	43.6mm
88.4mm	47.4mm





On the Car press kit removes and installs hubs. Ideal for ABS equipped models. See inside back cover for more details.

APPLY FOR THE BAUM TOOLS



800-848-6657

941-927-1414 ltnl 941-927-1612 Fax

www.baumtools.com / sales@baumtools.com



McPherson Strut Spring Compressor Kit



#1117J

ONE SET OF SHOES DOES NOT FIT ALL

Compresses all types of MacPherson style coil springs front and rear. Includes three sets of jaws

- 75-110mm
- 110-140mm
- 140-190mm

This covers springs found in most vehicles with MacPherson struts.

Not designed for use with impact wrench, none are.

Strut Vise Adapter



Allows strut to be mounted in a vice for easy access during shock and strut assembly/disassembly.

All Models



#1117J-BMW for E39, E38, E46 Chassis



VOLKSWAGEN COIL PULLERS

STOP DAMAGE TO EXPENSIVE COIL PACKS





#T10166

VW 8 and 12 CYL AWA,ASN,BBK



VOLKSWAGEN COIL PULLER
KIT
#VAGCPK



#T10094A

VW Polo,golf 1.4, 1.6i Caddy 1.4i, Bora 1.4L, 1.6L, Passat, Touran 1.6L Phaeton, Transporter T4.



#T40039 VW 8 and 12 CYL AWA,ASN,BBK

This kit contains all the ignition coil pullers for servicing integrated coil, powerstage sparkplugs. Includes: #T10166, #T10094A, #T10095A and #T40039



#T10095A

5 And 6 cyl ,VW golf, bora, 4 and 5 cyl. VW Passat, 6 cyl, Sharan, Touareg, Phaeton

Deluxe Coil Pack Puller Kit



Replaceable ends make this the ultimate in coil pack pullers for VW/Audi engines. Includes 4 ends covering the current models.



The Terminator Frequency Probe



IDEAL FOR CAN BUS DIAGNOSTICS

Sensors

Power and Ground of sensors

MAP

MAF

O2 Sensors

RPM Sensors

Crank Angle Sensor

Vehicle Speed Sensors

TDC Sensor

Idle Switch

ABS Wheel Speed Sensors

Throttle Position Sensor

Cam Position Sensors

Air Temperature Sensor

Coolant Temperature Sensor

Tachometer

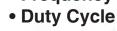
• Electric Relays

- Motors
- Actuators
- Starting & Charging Systems
- CAN Bus Diagnostics

Reads:

Voltage

Frequency





The Terminator is a superior Logic probe combining the features of a DMM and oscilliscope but simplifying the display for technicians that want to find the pulse but don't need the to see the trace.

Includes:

- Terminator Probe
- Ground cable
- Extension Cord
- extra Probe tips
- Storage Box



800-848-6657

www.baumtools.com





GET WIRED



Ideal for CAN Bus diagnostics



- LED Test leads
- •Pin Probes
- •Alligator clips with banana plugs & needle probes.
- •Multi-Meter Clip set
- •Banana Plugs
- •3-Way with Potentiometer for Sensor simulation (Coolant, Throttle Pots,MAP and other sensors)
- •Serial and Parallel connections for Air flow meters, Injectors,...Etc.
- •Includes Test Example manual.

#B1594

Connector Test Kit

Over 100 connectors to Safely probe out different plugs Components and control units

#B1594KIT

OBD-II Break Out Box



OBD2-BOB

This J1962 break out box allows access to all wires in the OBD-II / EOBD III Diagnostic Interface This makes it easy to trace CAN Bus faults, Power supply problems and track failed diagnostic controllers.

Resistance Substitution Box



#B1630

1 ohm to 11 Meg 1 ohm per step, 1% resistors 0.3W Seven decades of resistance

800-848-6657



941-927-1414 Itnl 941-927-1612 Fax www.Baumtools.com / Sales@baumtools.com



Deutronic Battery Charging Systems

DON'T RISK ANOTHER EXPENSIVE CONTROLLER!!!!

Computer Controlled Power Supply

A Regulated Battery Charger/Power supply is absolutely necessary when Coding, Flashing or Programming late model vehicles.

YOUR TRANSFORMER BASED CHARGERS ARE NOT SUFFICIENT FOR THIS JOB.



DBL-800-14

Stable battery voltage is critical during programming. Any fluctuation, spiking or loss of voltage will interrupt programming, which could cause the controller to lock up or be damaged.

Two critical items are:

- Precise voltage control under changing load conditions
- Clean DC (AC eliminated) No contamination of CAN bus signals

Since the programming of modules requires the ignition key to be turned on for extended periods, without the engine running. This means that during the flashing/programming event, the vehicle's systems are operating from the vehicle battery alone. So, a regulated battery charger is critical.

The Deutronic DBL800 helps reduce the risk of damaging control units by providing a continuous stable voltage supply under changing load conditions.

Non regulated power supplies, such as transformer based units, can cause

- mains(AC) fluctuations being passed on the battery and on board electronics.
- pulsing current (destruction of onboard electronics)
- low stability of output voltage (abort of flash process).
- superpose alternating current on charging process.
- cell gassing (danger of explosion).

DON'T PROGRAM ANOTHER ECU WITHOUT ONE.

APPLY FOR THE BAUM TOOLS CREDIT CARD TODAY.



800-519-6049 www.baumtools.com





TRANSMISSION PRESSURE (BAUM TOOLS **GAUGE KIT**





#1090

Dual gauges allow testing of automatic transmission shift pressures. Kit includes: Two gauges 100psi and 250psi, hook and sufficient hose to bring gauges into car for road tests and adapters for low and high pressure sides.

Use to check main and primary throttle pressure of automatic transmissions.

All models equipped with ZF or GM Automatic Transmissions

Includes:

1x 1/8npt to 1/8npt f/m elbow

1x 1/8npt to 1/8npt f/m extenion

1x 1/8npt to 1/4npt f/m reducer

1x 1/8npt to 3/8npt f/m reducer

2- Banjo bolts

1- Banjo fitting

1x 1/4npt to 1/8npt m/m reducer

1x 1/8npt to 1/8npt f/f coupler

1x 1/8npt to 1/8npt 2" extenion

1x 1/8npt to M10x1.0 adapter

1x 1/8npt to M8x1.0 adapter

2x hoses 2 meters long

APPLY FOR THE BAUM TOOLS CREDIT CARD TODAY.



800-848-6657

941-927-1414 Int'l 941-927-1612 Fax

www.baumtools.com sales@baumtools.com



VW-Audi Diagnostic Data Blocks II Manual Coding, Programming and Adaptations





Some of the manual topics and subjects:

- Engine ECM Coding and Adaptaions
- TCM Coding and Adpatations
- ABS/ESP/ASR Coding and Adpatations
- Instrument Cluster Immobilizer Gateway Coding, Programming and Adaptations
- Comfort and Convenience Coding, Programming and Adaptations
- Climatronics / Climate Control Coding, Programming and Adaptations
- Basic Settings of above controllers: Diagnostics and step-by-step adaptations
- VAG/VASS/Laptop for Diagnostics and Data Block use
- Pass-Thru Technology introduction
- Readiness and it's diagnostic uses (shortcut diagnostics)
- Understanding the topology of a system
- Diagnostic software use (Aesis-Vesis-ETKA)
- EPC/ESP/ASR Diagnostics
- ME 7.0 Overview (Emergency Running Mode Fault light for power accelerator activation K132)
- MAP Controlled Engine Cooling
- · Interactive training, and live hands-on diagnostics



800-848-6657



941-927-1414 ltnl 941-927-1612 Fax

www.Baumtools.com / Sales@baumtools.com

Readiness Generating and Monitoring

		Data Fields					
	1	2	3	4			
	Display group 086: Readiness code						
Display	0	xxxxxxx	xxxxxxx	xxxxxxxx			
Display	Ready bits Completed tests	Individual tests performed	Individual tests performed	Individual tests performed			
Range	1 = not completed 0 = completed	1 = not completed 0 = completed	1 = not completed 0 = completed	1 = not completed 0 = completed			
Specified value	O	xxxxxxx	xxxxxxx	xxxxxxx			
Note:		Specified V	/alue: 00000000				

Forcing Readiness for Diagnostics procedure:

- Checking DTC memory
- Erase DTC memory
- Throttle Body adpatation to ECM
- Adapting kick-down function
- Checking operating status of O2 sensor control
- · Diagnosis of O2 sensor aging before catalytic converter
- Diagnosis of O2 sensor operational readiness after catalytic converter
- Diagnosis of tank ventilation system (EVAP diagnosis)
- Diagnosis of tank seal and O2 sensor interchange recognition after catalytic converter
- Diagnosis of O2 sensor aging after catalytic converter
- Catalytic converter diagnosis
- Diagnosis of secondary air injection

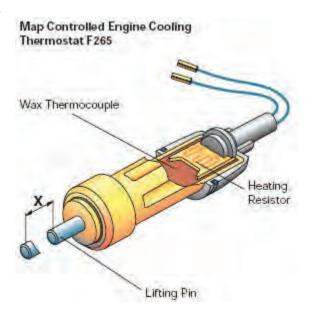
The Map Controlled Engine Cooling Thermostat F265 is the coolant control actuator.

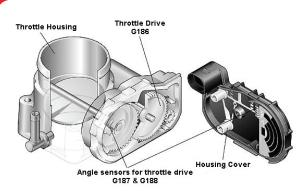
- A heating resistor is integrated into the wax thermocouple expansion element of the Map Controlled Engine Cooling Thermostat F265.
- Thermostat heating resistor heating is controlled by the Motronic Engine Control Module J220 in accordance with the map by a pulse-width-modulated (PWM) signal.
- When coding is needed in the case of non-hot country vehicles, the hot-country function (activation of the pump for coolant run-on) must be deactivated.

Effects of Failure

If there is no operating voltage present:

- Thermostat control takes place only by means of the wax thermocouple expansion element.
- The first fan speed is continuously activated.





If the adaptation is interrupted by the control module, the reason could be one of the following:

- The throttle valve cannot close completely (e.g. dirt)
- The battery voltage is too low
- Throttle valve control module or wiring is faulty
- Engine was started or accelerator was activated during the adaptation process
- · Distortion of throttle valve housing (check screw connection)

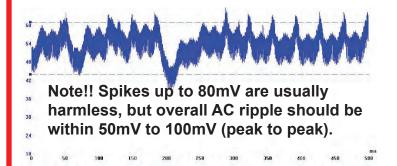
	Display Fields						
	1	1 2		4			
Display group 062: Electronic throttle potentiometer voltages							
Display	xx%	xxº⁄o	xxº⁄o	xxº⁄o			
Display	Throttle valve angle (angle sensor 1)	Throttle valve angle (angle sensor 2)	Sensor 1 for accelerator pedal position	Sensor 2 for accelerator pedal position			
Specif. value	3 to 93%	97 to 3%	12 to 97%	4 to 49%			

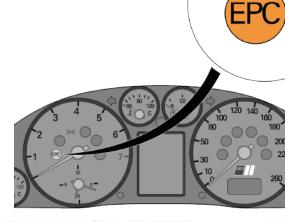
The engine control module converts and displays the voltage readings from the angle sensors as percentages of 5 VDC


- Slowly depress accelerator pedal.
- Percentage displayed in zone 1 should rise evenly.
- Percentage displayed in zone 2 should fall evenly.

If one accelerator position sensor fails:

- Accelerator position is limited to a predefined value
- If a full load is predefined, the power output is increased slowly
- If the signals are implausible between G79 & G185, the lower value is used
- The signal from the Brake Pedal Switch (F47) indicates idling speed
- All Comfort functions are disabled



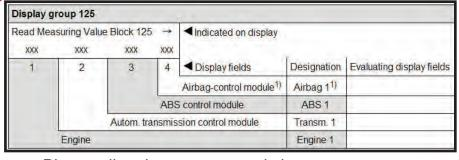




Pin 2 - J1850 Bus+

Fin 4 - Chassis Ground Pin 5 - Signal Ground Pin 6 - CAN High (J-2284) Pin 7 - ISO 9141-2 K Line and ISO/DIS 14230-4 Pin 10 - J1850 Bus

Pin 14 - CAN Low (J-2284) Pin 15 - ISO 9141-2 L Line and ISO/DIS 14230-4



Pins not listed are not currently in use.

Pin Wiring:

1 Terminal 15

4 Ground

5 Ground

6 High Diagnosis CAN Data Bus

7 K-Wire

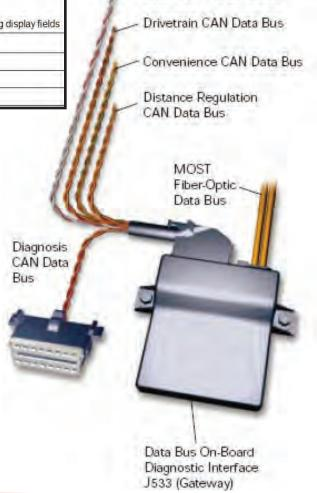
14 Low Diagnosis CAN Data Bus

15 L-Wire

16 Terminal 30

Display fields in display groups 125 and 126 provides the CAN-Bus function status codes of various control modules connected to the "Powertrain" CAN-Bus network.

If a vehicle is not equipped with control module(s) listed in the following display groups, the applicable display field remains blank. Check correct coding of CAN-Bus On Board



Instrument Panel / Gateway

Interface CAN Data Bus

Read me	easured va	lue block	1 -	Display group number: 001
0 km/h	4 km/h	0 km/h	0 km/h	◄ Indicated on display: (Example)
				Wheel speed at right rear speed sensor ◆ (0, 255 km/h)
				speed at left rear speed sensor 255 km/h)
		100	peed at 1 55 km/h)	right front speed sensor
	Wheels	peed at le	ft front	speed sensor
	• (02	55 km/n)		

ABS Modules fail on a consistent basis, and short the entire CAN Bus. Always unplug the ABS module first!! measured value block.

The actual wheel speeds are displayed. They serve to check the speed sensor allocation to the wheel. (The vehicle must be raised and the wheel must be rotated by hand by a 2nd mechanic).

The reading of measured value blocks in display group number 002 must be undertaken when driving off slowly.

Then the ABS Control Module (w/EDL) -J104- will store the first usable voltage signals provided by the speed sensors and display these as a fixed value in the measured value block.



To order Manuals:

800-848-6657



Table of Contents

Categorized Listing

40 F - 1 - 0 - 1	2
10-Engine Crankcase	_
13-Engine Crankshaft, Pistons	7
15-Cylinder Head, Valve Drive	10
17-Lubrication System	19
19-Cooling System	20
20-Fuel Supply	22
23-Diesel Injection System	22
24-Fuel Injection System (Motronic)	25
25-Fuel Injection System (CIS, Digifant)	26
26-Exhaust System/emission Controls	27
27-Electrical - Starter, Alternator, Battery	27
28-Ignition System	28
30-Clutch	29
32-Torque Convertor	31
34-Manual Transmission	31
35-Manual Transmission - Gears, Shafts, Bearings	32
37-Automatic Transmission - Controls, Case	34
38-Automaticl Transmission - Gears, Shafts, Bearings	35
39-Differential, Transaxle System	35
40-Front Wheel Suspension - Axles and Shafts	36
42-Rear Wheel Suspension - Axles and Shafts	38
44-Wheels, Tires and Alignment	40
46-Brakes - Mechanical	40
47-Brakes - Hydraulic	41
48-Steering	41
55-Hood, Lids	42
66-Body Accessories - Exterior	43
70-Trim - Interior, Exterior	43
87-Air Conditioning	43
91-Radio	44
97-Electrical Wiring	44
D-Diagnostics	44



Ordering Information & General Policy

The tools in this catalog comply, where possible, with the numbering system of VAG and are organized by Repair Groups as found in the VW and AUDI Factory Service and Repair Manuals and Workshop Information System.

Most Tool numbers in this catalog are original factory numbers

All 200 and 400 series press pieces are original VW/ Audi and Porsche tool numbers. All 3000, 4000 and "T" series numbers are also as found in VW Official factory repair manuals.

Tools displayed in the catalog are only a portion of our stock of special tools for VW and Audi. Please refer to factory manuals or call us for information on ALL tools available for these vehicles.

Baum Tools attempts to carry the complete line of OEM issued tools. If you cannot find a particular tool or a tool for a specific application, please call and inquire. We continually update our product line as new tools become available.

Our engineering and development departments are constantly on the alert for new and improved tool designs. We give all suggestions and recommendations careful consideration. We also have contact with a variety of International sources and maintain a flexible stock in order to satisfy your needs.

STATEMENT OF POLICY

Orders may be placed by Phone, Fax, E-mail or mail. Every effort is made to process each order at the time it is received. Backordered items are retained on backorder until shipment is possible.

Please specify if backorders are NOT to be carried forward.

Shipping: All shipments are F.O.B. our warehouse Sarasota Florida USA, via U.P.S. Ground, 3 Day Select, 2 Day Air, Next Day Air, Express International or Expedited International where available. Guaranteed AM delivery and Saturday delivery is also available upon request.

Payment: We accept Visa, MasterCard, American Express, Discover, Baum Tools Credit Card, PayPal and Electronic bank transfer.

Prices: Prices are subject to change without notice. Please confirm pricing at the time the order is placed. If ordering by E-mail, Mail or Fax please include a phone number so we may confirm availability and pricing. Returns: All errors in shipping must be reported within 48 hours of receipt. All returns are subject to a 20% restocking charge, when no error on our part exists. No return may be made without an authorization number. All returns must contain a copy of the original invoice. Refunds are made on the first of the following month. Special order Items are non returnable.

Warranty: New, currently manufactured and cataloged tools carry a warranty against defects in materials and workmanship for a period of 12 months from the date of delivery. This warranty does not apply to any tool or part of tool which has been altered in any way without the express permission of Baum Tools, the use of power tools in conjunction with any Baum Tool not specifically specified for use with power tools and tools used for jobs other than that specified.

Obsolete and Used Tools carry no warranty and are sold on an **AS IS** basis regardless of manufacturer.

800-848-6657 USA/Canada 941-927-1414 Intl. 941-927-1612 Fax Sales@baumtools.com www.baumtools.com







	Tool Number	Tool Name	Application	Status	Model
II II	28DBC	HEAVY DUTY STUD REMOVAL KIT	Ideal for pulling threaded studs with a heavy duty impact wrench. Kit includes: bolt, sleeve and 14 collets Collet sizes include: 6x1.0, 7x1.0, 8x1.0, 8x1.25, 9x1.0, 9x1.25, 10x1.25, 10x1.50, 12x1.25, 12x1.50, 14x1.50, 14x2.0, 16x1.5, 16x2.0mm.		AUDI, VW - A
	Tool Number	Tool Name	Application	Status	Model
	20A	DIAL INDICATOR - 5mm RANGE/.01mm ACCURACY	'Midget' dial indicator with revolution counter, flat backing, knurled bezel, 8mm shank for European stands and 40mm diameter face. Ideal for tight locations such as diesel injection pumps.		AUDI, VW - A
	Tool Number	Tool Name	Application	Status	Model
	401	PRESS PLATE	Press bed plate with various size cutout areas for gears, bearings and bushings of early model vehicles.		AUDI, VW - A
	Tool Number	Tool Name	Application	Status	Model
5	402	PRESS PLATE	Press bed plate with various size cutout areas for gears, bearings and bushings of late model vehicles.		AUDI, VW - A
	Tool Number	Tool Name	Application	Status	Model
	244B	DRIFT SLEEVE	Installs seals, bearings and spacers.		VW, AUDI - A
	Tool Number	Tool Name	Application	Status	Model
	415A	TUBE - 60mm	Timing gear, Various engine, transmission and suspension press operations.		VW, AUDI - A
	Tool Number	Tool Name	Application	Status	Model
	416B	TUBE - 26/37mm	For various press operations.		AUDI, VW - A
	Tool Number	Tool Name	Application	Status	Model
	ST730/20	TORQUE WRENCH - 40-200Nm 14X18mm	Torque wrench with quick adjustment, cut-out, dual signal, dual scale and long		AUDI, VW - A



00-General Purpose Tools							
	Tool Number	Tool Name	Application	Status	Model		
STAHWALE 731/20 GETHANY	VAG1332/1	REVERSIBLE RATCHET	1/2" drive with 14x18mm. Use with Stahlwille Torque wrench #ST730/20.		AUDI, VW - AII		

	Tool Number	Tool Name	Application	Status	Model
30	ST12975	HOSE CLAMPS - 25mm	Use to close fuel, transmission lines during service. DO NOT USE ON FUEL HOSES AFTER 1997 MODELS.		VW, AUDI - All up to 1997, All transmissions to 2007

2.			AFTER 1997 MODELS.		2007
10-Engin	e Crankca	ase			
	Tool Number AS4740	Tool Name GAS & DIESEL LOCKING KIT	Application Comprehensive kit for locking pumps, cams and pulleys during belt tensioning for adjusting and aids in setting timing. 1.7 & 1.9D/SDi/TDi Diesel Engines & 1.6-2.0 gasoline Engines. Includes: #2064, #2065A, #3359, #3369, #T10098A, #T10092, #T40011 & #V159	Status NEW	Model All TDI DIESEL, AUDI - 80, A3, S3, A4, A6, TT, Cabriolet, VW - Lupo, Polo/Classic, Caddy, Golf, Bora, Beetle, Passat, Touran, Sharan, Transporter
	Tool Number AS4840	Tool Name PUMP DUESE DIESEL TIMING TOOL KIT	Application A comprehensive kit for locking pumps, cams and pulleys during belt tensioning or adjusting and aids in setting timing for gasoline and 1.2Tdi,1.4Tdi,1.9Tdi,2.0Tdi PD Diesel Engines	NEW NEW	Model AUDI - 80, A3, S3, A4, A6, Cabriolet; VW - Golf, Bora, Beetle, Fox, Passat, Transporter, Lupo, Polo/Classic, Caddy, Touran, Sharan
1	Tool Number	Tool Name	Application	Status	Model
ASSESSED.	AS4765	AUXILIARY SERPENTINE BELT TOOL SET	Designed to overcome restricted working space in this area of the engine compartment. Long handled, and incorporates a Ratchet. Drive. Complete with 13, 14, 15, 16 & 18mm sockets PLUS 3/8" & 1/2" drives. Belt Remover/Installer provides reach and maneuverability to thread the belt around the pulley system.	NEW	AUDI, VW - AII
-	To all Massaches	To al Manas	Amuliantinu	Otatura	Madal

		thread the belt around the pulley system.		
 Tool Number	Tool Name	Application	Status	Model
T40030	CAMSHAFT ADJUSTMENT GAUGE SET - 3.0L V6	Use to lock and hold camshafts when adjusting the left and right camshafts.Set of 2. Use with #T40026 and #T40028.	NEW	AUDI - A4, A6 2000-2004 Engine: AVK



ngine Cranko	ase			
Tool Number	Tool Name	Application	Status	Model
AS4940	CAMSHAFT ADJUSTMENT GAUGE KIT - 3.0L V6	Use to lock and hold camshafts when adjusting the left and right camshafts.Inludes #T40030, #T40011, #T40026 and #T10020	NEW	AUDI - A4, A6 2000-2004 Engine: AVK
Tool Number	Tool Name	Application	Status	Model
A\$4808	TWIN CAMSHAFT TIMING BELT TENSIONER AND VALVE TIMING TOOL SET	Use to hold the chain in position while disassembling and assembling the camshafts. Kit includes #3366, #T40011.	NEW	AUDI - V6 2.4 / 2 / 2.8 engines, VV - 1.8/1.8T engine
Tool Number	Tool Name	Application	Status	Model
T10050	CRANKSHAFT LOCK	Hold the crankshaft in place at the crankshaft gear when adjusting the port timing.	NEW	4-Cyl. diesel engine (1.9 l and 2.0 l engine, 2 ar 4-valve
Tool Number	Tool Name	Application	Status	Model
T10100	CRANKSHAFT LOCK	4-Cyl. diesel engine (1.9 l and 2.0 l engine, 2 and 4-valve. Fixing the crankshaft in place at the oval crankshaft pulley when adjusting the valve timing (TDC marking at 1 o'clock). Use of the oval belt pulley will be gradually introduced.	NEW	Direct injected diesel engines with oval belt
Tool Number	Tool Name	Application	Status	Model
T10060A	BELT TENSIONER LOCK PIN	Use to lock tensioner of ribbed V belts in place during removal and installation. Use with #3242, #3243 and #3391 and #T40005. Replaces #3204 and #T10060.	NEW	AUDI - AAH, AFO AAN, APB, AHA, ATQ, AVK, ART, AWN, BBD
Tool Number	Tool Name	Application	Status	Model
T40098	BELT TENSIONER LOCK	For locking toothed belt tensioning element.	NEW	4-cyl. gasoline direct injection 2.0 ltr. turbo 4V engine
Tool Number	Tool Name	Application	Status	Model
AS4955	ALTERNATOR PULLEY REMOVER/INSTALLER KIT	Specialized kit of Sockets and Adaptors required to remove and install 'freewheel' alternator pulley on popular alternator makes, including Bosch, Valeo, Magneti Marelli, Denso etc. Kit includes M10XZN, T50 and M8 Hex. Sockets plus Adaptors required to locate and remove pulley.	NEW	AUDI, VW - AII
Tool Number		Application	Status	Model
3299	RIBBED BELT INSTALLER	Removes and installs ribbed V-belts on the generator. Use with #3299/1 for AVK engine		AUDI - A4, A6, A6 TT, AVK, VW - Passat 1994 and newer, Golf 1992 and newer,



Phone: 800-848-6657 Fax: 941-927-1612

10-Engine Crankcase	
---------------------	--



Tool Number	Tool Name	Application	Status	Model
3299/1		Removes and installs ribbed V-belts on the		AUDI - 6 Cyl. AVK
	TOOL END	generator. Use with #3299 for AVK engine		



Tool Number	Tool Name	Application	Status	Model
10-203	OIL SEAL DRIVER	Installs crankshaft pulley, camshaft and intermediate shaft oil seals. 4 Piece set.		VW - Golf, Rabbit, Fox, GTI, Scirocco, AUDI - All Except V8



Tool Number	Tool Name
090	CONNECTING ROD
	SUPPORT

Application Status
Holds up connecting rod to facilitate
installation of piston pins. Use with #3091,
#3159 and #3092.

Model Vanagon Waterbox



Tool Number Tool Name
3091 PISTON WRIST PIN
PULLER

Application
Expanding puller for piston pins. Use with #3090, #3159 and #3092.

Model Vanagon Waterbox

Status

Status



Tool Number Tool Name
3092 CYLINDER SLEEVE
PULLER

Application
Removes cylinder sleeve on Wasserboxer engine.

Model Vanagon Waterbox



Tool Number Tool Name
3159 PISTON PIN REAMER

Application
Removes burr formed by piston pin circlip.
Use with #3090, #3091 and #3092.

Status Model VW - Vanagon Waterbox



Tool Number Tool Name
3411 SUPPORT TOOL

Application
Used when removing and installing lock carrier with attachments.

Status Model BEETLE



Tool Number 10-222A Tool Name ENGINE SUPPORT BRIDGE Application
Suspends engine during removal of transmission.

Status Model AUDI, VW - All



Tool Number 10-222A/1 Tool Name
REPLACEMENT FEET

Application

Adapter Legs for Late Models

Status Model VW - VR6



agina Cran	/			
ngine Cranl				
Tool Numl 3180	ber Tool Name RETAINER	Application Use with #10-222A when removing or installing gearbox on 16 valve engines.	Status	W - Golf, Jetta, Scirocco 16 Valvengines
Tool Numl	ber Tool Name	Application	Status	Model
3212	SPANNER WRENCH	Use to remove and install the viscous clutch on radiator fan and central hydraulic pump pulley.		AUDI - AAN, API AHA, ATQ, ART, AWN, BBD, S4, S6, A8, V8
Tool Numl	ber Tool Name	Application	Status	Model
3247	KNOCK SENSOR BALL ALLEN SOCKET - 8mm	Special long ball Allen socket for removal and installation of knock sensor on V6 engines. V6 from 1998.		AUDI - 80 1992 and newer, TT from 2007, AAH, AFC, AHA, ATQ, VW from 2004 to present
Tool Numl	ber Tool Name	Application	Status	Model
3278	SLEEVE	Installs pistons on VR6 engines		VW - VR6 engine
Tool Numl	ber Tool Name	Application	Status	Model
3312	VISCOSITY FAN WRENCH	Use to loosen and tighten viscosity fan. V6 and V8 models from 1998. Use with Torque wrench #ST735/20 and insert #VAG1332/1.		AUDI - AAN, AAH AFC, APB, AHA, ATQ, AVK, ART, AWN, BBD
Tool Numl	ber Tool Name	Application	Status	Model
3369	LOCK CARRIER PINS	Used when removing/installing lock carrier on hood when adjusting belts or servicing cylinder head		AUDI, VW - AII from 1997
Tool Numl	ber Tool Name	Application	Status	Model
ST12975	HOSE CLAMPS - 25mm	Use to close fuel, transmission lines during service. DO NOT USE ON FUEL HOSES AFTER 1997 MODELS.		VW, AUDI - All up to 1997, All transmissions to 2009
Tool Numl	ber Tool Name	Application	Status	Model
409	PUNCH	Press punch for various transmission, engine and axle operations.		AUDI - AII



-Engin	e Crankca	ase			
/2 /1	Tool Number T10053	Tool Name ASSEMBLY TOOL	Application Guide sleeve and compression sleeve for installing the crankshaft sealing ring. Used on diesel 3 & 4 cyl. Diesel engines with pump injector.	Status NEW	Model 3 & 4 Cyl. Diesel
A .	Tool Number	Tool Name	Application	Status	Model
	2085	SEAL PULLER - 32mm	Removes balance shaft and camshaft oil seals. Replaces #2002, #10-219 and #10-221 for most applications. See also #3240 & #3203.		AUDI - 100, 200 1991 and newer, S4, S6, V6 5000 1984 and earlier AAN, AAH, AFC, APB, AHA, ATQ ART, AWN, BBD VW - Golf, Jetta from 1985, Fox, Quantum, Scirocco
	Tool Number	Tool Name	Application	Status	Model
	3240	SEAL PULLER - 35mm LONG BODY	Removes left and right front camshaft oil seals. Use with #2085/1 to remove left rear camshaft seal. Also see #2085 and #3203.		AUDI - AAH, AFO APB, AHA, ATQ, ART, AWN, BBD VW - VR6
	Tool Number	Tool Name	Application	Status	Model
	3203	SEAL REMOVER - 35mm	Removes front crankshaft (pulley) seal at the vibration damper. See seal installer #3202 and #2003/3.		VW - VR6, AUDI AAN, AAH, AFC, APB, AVK, V8
	Tool Number	Tool Name	Application	Status	Model
0	3202	PULLEY SEAL INSTALLER	Installs front crankshaft (pulley) seal. Used with seal puller #3203.		V6, V8
	Tool Number	Tool Name	Application	Status	Model
	3266	FRONT PULLEY SEAL INSTALLER	Installs crankshaft pulley oil seal. Use with vibration damper lock #3273.		VW - VR6 engine
	Tool Number	Tool Name	Application	Status	Model
	3083	OIL SEAL DRIVER	Installs crankshaft pulley seal.		AUDI - 4000, VW Rabbit, Jetta, Golf, GTI, Fox, Dasher, Quantun



13-Engine	e Cranksh	naft, Pistons			
	Tool Number	Tool Name	Application	Status	Model
	AS4740	GAS & DIESEL LOCKING KIT	Comprehensive kit for locking pumps, cams and pulleys during belt tensioning for adjusting and aids in setting timing. 1.7 & 1.9D/SDi/TDi Diesel Engines & 1.6-2.0 gasoline Engines. Includes: #2064, #2065A, #3359, #3369, #T10098A, #T10092, #T40011 & #V159	NEW	All TDI DIESEL, AUDI - 80, A3, S3, A4, A6, TT, Cabriolet, VW - Lupo, Polo/Classic, Caddy, Golf, Bora, Beetle, Passat, Touran, Sharan, Transporter
	Tool Number	Tool Name	Application	Status	Model
	AS4840	PUMP DUESE DIESEL TIMING TOOL KIT	A comprehensive kit for locking pumps, cams and pulleys during belt tensioning or adjusting and aids in setting timing for gasoline and 1.2Tdi,1.4Tdi,1.9Tdi,2.0Tdi PD Diesel Engines.	NEW	AUDI - 80, A3, S3, A4, A6, Cabriolet; VW - Golf, Bora, Beetle, Fox, Passat, Transporter, Lupo, Polo/Classic, Caddy, Touran, Sharan
4	Tool Number	Tool Name	Application	Status	Model
10	AS4808	TWIN CAMSHAFT TIMING BELT TENSIONER AND VALVE TIMING TOOL SET	Use to hold the chain in position while disassembling and assembling the camshafts. Kit includes #3366, #T40011.	NEW	AUDI - V6 2.4 / 2.7 / 2.8 engines, VW - 1.8/1.8T engines:
1	Tool Number	Tool Name	Application	Status	Model
- AND SECTION OF THE PARTY OF T	AS4765	AUXILIARY/SERPENTIN E BELT TOOL SET	Designed to overcome restricted working space in this area of the engine compartment. Long handled, and incorporates a Ratchet. Drive. Complete with 13, 14, 15, 16 & 18mm sockets PLUS 3/8" & 1/2" drives. Belt Remover/Installer provides reach and maneuverability to thread the belt around the pulley system.	NEW	AUDI, VW - AII
	Tool Number	Tool Name	Application	Status	Model
3/1	AS4394	CAMSHAFT & INJECTION PUMP GEAR HOLDING/TURNING TOOL	Use to counter-hold camshaft or injection pump gear to allow removal and installation of retaining nut/bolt(s). See tensioner tools #3387, T40011, T10020.		AUDI, VW - AII
	Tool Number	Tool Name	Application	Status	Model
14"	AS4844	COUNTERHOLD TOOL - UNIVERSAL	Used to turn crankshaft when checking timing. Also used to counterhold oil pump and camshaft chain sprocket. Same as VW #T10172.TOUAREG V10 and can be used in place of #AS4394. Especialy for 4 cyl. Common Rail diesel engines.	NEW	AUDI, VW - AII



Tool Number	naft, Pistons Tool Name	Application	Status	Model
AS4940	CAMSHAFT ADJUSTMENT GAUGE KIT - 3.0L V6	Use to lock and hold camshafts when adjusting the left and right camshafts.Inludes #T40030, #T40011, #T40069 and #T10020	NEW	AUDI - A4, A6 2000-2004 Engine: AVK
Tool Number	Tool Name	Application	Status	Model
T40030	CAMSHAFT ADJUSTMENT GAUGE SET - 3.0L V6	Use to lock and hold camshafts when adjusting the left and right camshafts.Set of 2. Use with #T40026 and #T40028.	NEW	AUDI - A4, A6 2000-2004 Engine: AVK
Tool Number	Tool Name	Application	Status	Model
T40009	PULLEY TIGHTENER	Used when tensioning of tooth belt with proper tightening torque on AUDI A6 4.2L, V8	NEW	AUDI - A6 & A8, Engines: AKB, AUX, AYS, ART, AWN, BBD, BCY, BFM
Tool Number	Tool Name	Application	Status	Model
T40047	HALL SENDER SETTING GAUGE		NEW	AUDI - A4 2001 and newer, A6 1998 and newer on 8-cyl. Engine
Tool Number	Tool Name	Application	Status	Model
T40049	CRANKSHAFT TURNING WRENCH	Used for turning crankshaft over when removing and installing camshaft timing chain 6 cyl. 3.2, 3.0 and 2.7L Diesel	NEW	AUDI - A4 2001 and newer, A6 1998 and newer
Tool Number	Tool Name	Application	Status	Model
T10069	VIBRATION DAMPER HOLDING WRENCH	Used to counter hold vibration damper when loosening and tightening damper securing nut on W8 engine. Use with VAG1601.	NEW	VW - Golf, Jetta, GTI, Passat. AUD - A8 2005 Engines: BDF, BDP, BJS, BSB
Tool Number	Tool Name	Application	Status	Model
AS4955	ALTERNATOR PULLEY REMOVER/INSTALLER KIT	Specialized kit of Sockets and Adaptors required to remove and install 'freewheel' alternator pulley on popular alternator makes, including Bosch, Valeo, Magneti Marelli, Denso etc. Kit includes M10XZN, T50 and M8 Hex. Sockets plus Adaptors required to locate and remove pulley.	NEW	AUDI, VW - AII
Tool Number	Tool Name	Application	Status	Model



13-Engin	e Cranksh	naft, Pistons			
	Tool Number 3400	Tool Name MUTLI-TOOTH ADAPTER	Application Used for removal and installation of pulley with free-wheel. Use with T50 TORX.	Status	Model AUDI - TT, VW 1994 and newer.
	Tool Number	Tool Name	Application	Status	Model
	558	FLYWHEEL LOCK	Flywheel and pressure plate locking pin.		Rabbit, GTI, Golf, Jetta. Scirocco
	Tool Number	Tool Name	Application	Status	Model
7	2079	CRANKSHAFT PULLEY NUT WRENCH	Removes and installs crankshaft pulley nut on all 5 cylinder engines while in car. Use with #2084, #3197 or #3256.		VW - Fox, Quantum, AUDI - 4000, 5000, 100, 200, S4, S6, A8, V8
0	Tool Number	Tool Name	Application	Status	Model
	2084	VIBRATION DAMPER HOLDER	Locks crankshaft pulley to facilitate removal of bolt on 5 cylinder and V-8 models. Use with #2079. See #3256 1992 and later models.		VW - Dasher, Quantum, V8, AUDI - A8 1996-1999 Engines: ABZ & 4000, 5000, 80, 90, AAN, ABZ & AEW
Bre	Tool Number	Tool Name	Application	Status	Model
	3273	VIBRATION DAMPER LOCK	Locks vibration damper when removing and installing mount bolts.		VW - VR6 1992-97 Engine: AAA
	Tool Number	Tool Name	Application	Status	Model
	3265	FRONT PULLEY SEAL INSTALLER	Installs front crankshaft (pulley) seal.		AUDI - AAH, AFC, APB, AVK
	Tool Number	Tool Name	Application	Status	Model
	3099	SPUR BELT LOCK	Locks spur belt when removing and installing crankshaft O-ring and during tension adjustment.		AUDI - 4000, AUDI - 4000 Quattro, VW - All 4 Cyl. 1985 and newer except Vanagon.
2	Tool Number	Tool Name	Application	Status	Model
	3312	VISCOSITY FAN WRENCH	Use to loosen and tighten viscosity fan. V6 and V8 models from 1998. Use with Torque wrench #ST735/20 and insert #VAG1332/1.		AUDI - AAN, AAH, AFC, APB, AHA, ATQ, AVK, ART, AWN, BBD



13-Engin	e Cranksł	naft, Pistons			
11/1/	Tool Number AS4741	Tool Name SUPPORT SLEEVES AND PIN SET	Application Use to support front end when removing or installing the lock carrier on the hood. Includes VW #3369.	Status	Model AUDI - A4, AVK
	Tool Number	Tool Name	Application	Status	Model
	3415	COUNTER SUPPORT TOOL	Used to counter-hold crankshaft toothed belt sprocket when installing crankshaft oil seal (belt pulley end).		VW - BEETLE
	Tool Number	Tool Name	Application	Status	Model
Same, a Hotel	30-506B	PRESS PAD - CRANKSHAFT NEEDLEBEARING	Installs crankshaft needle bearing in flywheel.		AAN
	Tool Number	Tool Name	Application	Status	Model
1	3067	FLYWHEEL LOCK	Holds flywheel in position when torquing bolts.		Vanagon Diesel, JETTA 5-93, AUDI - TT 2-05, B6 2/07, B5 92-02
15-Cylind	der Head,	Valve Drive			
	Tool Number VAG1410	Tool Name TORQUE WRENCH - 4-20Nm 14X18mm	Application Basic wrench with 3/8" insert tool. Scale: 4-20 Nm, Fast: The torque value is set in seconds on a sliding scale. Reliable: A perceptible jerk and a sharp click indicate that the prescribed torque setting has been reached. Versatile: Easily interchangeable tool inserts make the torque wrench a universal tool. Same as #ST730/2.	Status	Model AUDI - A6 & A8, Engines: AKB, AUX, AYS, ART, AWN, BBD, BCY, BFM
	Tool Number	Tool Name	Application	Status	Model
	AS4840	PUMP DUESE DIESEL TIMING TOOL KIT	A comprehensive kit for locking pumps, cams and pulleys during belt tensioning or adjusting and aids in setting timing for gasoline and 1.2Tdi,1.4Tdi,1.9Tdi,2.0Tdi PD Diesel Engines	NEW	AUDI - 80, A3, S3, A4, A6, Cabriolet; VW - Golf, Bora, Beetle, Fox, Passat, Transporter, Lupo, Polo/Classic, Caddy, Touran, Sharan



15-Cylind	ler Head, \	Valve Drive			
	Tool Number AS4740	Tool Name GAS & DIESEL LOCKING KIT	Application Comprehensive kit for locking pumps, cams and pulleys during belt tensioning for adjusting and aids in setting timing. 1.7 & 1.9D/SDi/TDi Diesel Engines & 1.6-2.0 gasoline Engines. Includes: #2064, #2065A, #3359, #3369, #T10098A, #T10092, #T40011 & #V159	Status NEW	Model All TDI DIESEL, AUDI - 80, A3, S3, A4, A6, TT, Cabriolet, VW - Lupo, Polo/Classic, Caddy, Golf, Bora, Beetle, Passat, Touran, Sharan, Transporter
	Tool Number	Tool Name	Application	Status	Model
11	T40046	CAMSHAFT LOCATOR	Used for locking camshafts when checking valve timing.	NEW	AUDI - A4 2001 andnewer, A6 1998 and newer, 8-cyl. 4.2L engine
6	Tool Number	Tool Name	Application	Status	Model
	T10070	HEAD BOLT SOCKET	TORX Headbolt Used for removing and installing polydrive cylinder head nuts. For original OEM headbolts. T10 TORX. Replaces special tool #3452	NEW	AUDI, VW - AII
- 6	Tool Number	Tool Name	Application	Status	Model
11	T10070K	VW HEADBOLT TOOL SET	Polydrive headbolt sockets needed for late model VW and Audi Cylinder Heads. For OEM and aftermarket headbolts.	NEW	AUDI, VW - AII
	Tool Number	Tool Name	Application	Status	Model
	3452	HEAD BOLT TOOL	Replaced by #T10070 or T10070K		AUDI, VW - AII
Ash	Tool Number	Tool Name	Application	Status	Model
	AS4430	VW HEADBOLT TOOL SET	Kit contains all the polydrive headbolt sockets needed for late model VW and Audi Cylinder Heads. For OEM and aftermarket headbolts. Includes 10 Ribe, 12mm XZN (12 pt.), 10mm HEX, T60 Torx, and E12 TORX	NEW	AUDI, VW - AII
11	Tool Number	Tool Name	Application	Status	Model
	T40001	CAMSHAFT SPROCKET PULLER		NEW	AUDI - APB, ART, AWN, BBD



<u>ylinder Head, '</u>	Valve Drive			
Tool Number	Tool Name	Application	Status	Model
T40070	CAMSHAFT ADJUSTMENT GAUGE SET - 3.2L V6	Locks camshafts when adjusting or assembling the left or right camshafts. Set of 2. Jetta from 2005,	NEW	AUDI - A6 from 2000, BGP, BGC BKH
Tool Number	Tool Name	Application	Status	Model
3212	SPANNER WRENCH	Use to remove and install the viscous clutch on radiator fan and central hydraulic pump pulley.1/2" Drive. Use with #ST730/20 and #VAG1332/1		AUDI - AAN, API AHA, ATQ, ART, AWN, BBD, S4, S6, A8
Tool Number	Tool Name	Application	Status	Model
T10068A	CAMSHAFT BAR SET	Used to lock camshaft when removing and installing camshafts. Supersedes camshaft bar T10068.		6-cyl. engine (4-valve) W8, W1 engines
Tool Number	Tool Name	Application	Status	Model
T40060	COMMON RAIL TDI ADJUSTMENT PINS	For securing camshafts when adjusting valve timing	NEW	6 and 8-cyl. TDI Common Rail
Tool Number	Tool Name	Application	Status	Model
AS4395A 0 0	BELT TENSION GAUGE	Allows testing of belts to determine whether replacement is necessary or new belt tension is correct. Measures belt tension on all diesel models. Use with #V159 or #T10020	NEW	AUDI, VW - AII
Tool Number	Tool Name	Application	Status	Model
3242	CRANKSHAFT LOCKING PIN	Holds crankshaft at TDC (top dead center) when removing and installing toothed timing belt and flywheel/drive plate. Use with #T10060A, #3243 and/or #3391.		VW - AHA, ATQ, BCY & BDP, AUI - AAH, AFC, AHA AKB, ART, ATQ, AUX, AVK, AWN, AYS, BBD, BCY, BEL, BFM, BHF, BNK & BSB
Tool Number	Tool Name	Application	Status	Model
T40026	CRANKSHAFT LOCKING PIN	Holds crankshaft at TDC (top dead center) when removing and installing toothed timing belt or flywheel/drive plate. 3.0 Liter only.	NEW	AUDI - A4, A6 2000-2004 Engine: AVK
Tool Number	Tool Name	Application	Status	Model
T40069	CRANKSHAFT LOCKING PIN	Used for securing crankshaft and adjusting valve timing. 6-cyl. engine 2.4 ltr and 3.2 FSI engines.	NEW	2.4 AND 3.2L



	Tool Number	Tool Name	Application	Status	Model
	3243	TWIN CAMSHAFT HOLDER V6	Use to align camshafts at TDC during timing belt changes or cylinder head reassembly. Use with #T10060 and #3242.	- Tarao	AUDI - 90, A4, 1994-97. Engir AFC, AAH
	Tool Number	Tool Name	Application	Status	Model
1	3391	CAMSHAFT HOLDER - V6 5-VALVE	Holds camshaft at TDC during reassembly and timing V6 5 valve engines Use with #3204 and #3242. See #3243 for V6 2 valve engine.		AUDI A4, A6, AHA, ATQ, AP BEL, VW - Pas V6 5 Valve 1998-2005, Engines: AHA ATQ, APB & B
	Tool Number	Tool Name	Application	Status	Model
	T40005	CAMSHAFT HOLDER - V8	Use to lock camshafts relative to each other when replacing belts, tensioners or when removing crank bolts. AUDI A6, 4.2L, V8.	NEW	AUDI A6, A8, Engines AKB, AUX, AYS, AR AWN, BBD, B0 & BFM, 1998-2
The same	Tool Number	Tool Name	Application	Status	Model
	T40030	CAMSHAFT ADJUSTMENT GAUGE SET - 3.0L V6	Use to lock and hold camshafts when adjusting the left and right camshafts. Set of 2. Use with #T40026 and #T40028.	NEW	AUDI - A4, A6 2000-2004 Engine: AVK
0	Tool Number	Tool Name	Application	Status	Model
C	AS4940	CAMSHAFT ADJUSTMENT GAUGE KIT - 3.0L V6	Use to lock and hold camshafts when adjusting the left and right camshafts.Inludes #T40030, #T40011, #T40026, #T10020 and #T40028	NEW	AUDI - A4, A6 2000-2004 Engine: AVK
	Tool Number	Tool Name	Application	Status	Model
	T40028	CAMSHAFT ADUSTER SOCKET	Special groove nut socket to turn the camshaft adjuster rotates variable valve timing (exhaust side) to basic position when adjusting timing (V6 3.0L engine).	NEW	AUDI - A4, A6 2000-2004 Engine: AVK
1	Tool Number	Tool Name	Application	Status	Model
	AS4765	AUXILIARY/SERPENTIN E BELT TOOL SET	Designed to overcome restricted working space in this area of the engine compartment. Long handled, and incorporates a Ratchet. Drive. Complete with 13, 14, 15, 16 & 18mm sockets PLUS 3/8" & 1/2" drives. Belt Remover/Installer provides reach and maneuverability to thread the belt around the pulley system.	NEW	AUDI, VW - AI
			Application	Status	Model
<i>A</i>	Tool Number	Tool Name	Application	Julius	modol



VIIIN	der Head.	Valve Drive			
	Tool Number	Tool Name	Application	Status	Model
	T10008	BELT TENSIONER LOCK PLATE	Use to lock tensioning roller on adjustable types beginning with 8/2000 engine models AUG & AWM. For earlier models use #T40011.	NEW	Engines: AUG, AWM, AEB, ATW AMB, BEW
1	Tool Number	Tool Name	Application	Status	Model
/	T03006	BELT TENSIONER LOCK PIN	Locks the chain tensioner on 3.2L V6 engines.		BGP BGQ
	Tool Number	Tool Name	Application	Status	Model
	T10060A	BELT TENSIONER LOCK PIN	Use to lock tensioner of ribbed V belts in place during removal and installation. Use with #3242, #3243, #3391 and #T40005. Replaces #3204 and #T10060.	NEW	VW & AUDI - Mos Engines
n	Tool Number	Tool Name	Application	Status	Model
	T10115	BELT TENSIONER LOCK PIN	Used to hold the ribbed belt tensioner in place while removing and installilng it.	NEW	1.9 and 2.0 (Engine codes BEW in Golf?/Jetta?/New Beetle? and BHW in Passat?)
	Tool Number	Tool Name	Application	Status	Model
	T40011	BELT TENSIONER LOCK PIN	Use to lock belt tensioner on non adjustable types. Set of 3.	NEW	VW - Most Engines
	Tool Number	Tool Name	Application	Status	Model
	3268	CAMCHAET	Use to locate the camshaft for proper timing position when assembling the VR6 engine.		VW - Passat, Engines: AAA, AES & AFP
	Tool Number	Tool Name	Application	Status	Model
	T10016	CAMSHAFT LOCK	Use to lock camshaft during timing.	NEW	VW - A1, Audi A2
	Tool Number	Tool Name	Application	Status	Model
7	3312	VISCOSITY FAN WRENCH	Use to loosen and tighten viscosity fan. V6 and V8 models from 1998. Use with Torque wrench #ST735/20 and insert #VAG1332/1.		AUDI - AAN, AAH AFC, APB, AHA, ATQ, AVK, ART, AWN, BBD



5-Cylin	dor Hoad	Valve Drive			
J-Cyllin	Tool Number	Tool Name	Application	Status	Model
D 6	3341	CAMSHAFT LOCATING FIXTURES	Application Used to locate camshaft when adjusting timing on AUDI A8 vehicles.	Status	AUDI A8, Engine ABZ & AEW 5/1997 to 7/1999
	Tool Number	Tool Name	Application	Status	Model
	V159	BELT TENSION PIN WRENCH	Use to adjust tensioner on models with small pulley (early type). See pin wrench #3387 for later large pulley type.		VW - Engines 1982-1997
	Tool Number	Tool Name	Application	Status	Model
	T10020	TOOTHED BELT TENSIONER	Used when installing and removing toothed belt. 1.9 diesel and 2.0L gas engines 2/98-2003		VW - AEG, AVH, AZG, ALH, BDC
	Tool Number	Tool Name	Application	Status	Model
	3387	PIN WRENCH	Use to adjust tensioner on models with large pulley (later type). See pin wrench #V159 for early small pulley type.		AUDI - AVK, VW - 1.8 and 3.0L engines.
	Tool Number	Tool Name	Application	Status	Model
Qt	T40009	BELT TENSION PIN SOCKET	Used when tensioning of tooth belt with proper tightening torque on AUDI A6 4.2L, V8. Use with torque wrench #VAG1410 and VAS5122	NEW	AUDI - A6 & A8, Engines: AKB, AUX, AYS, ART, AWN, BBD, BCY, BFM
	Tool Number	Tool Name	Application	Status	Model
K	3366	CAMSHAFT TENSIONER RETAINER	Use to hold the chain in position while disassembling and assembling the camshafts.		AUDI, VW - Most Engines
1.1.	Tool Number	Tool Name	Application	Status	Model
ros.	T40071	LOCKING PINS	Used for fixing chain tensioner in pressed position.	NEW	AUDI A6 (C6) with 6-cyl. direct injection gasoline 3.2 liter 4v engine
	Tool Number	Tool Name	Application	Status	Model
	T40098	BELT TENSIONER LOCK	For locking toothed belt tensioning element.	NEW	4-cyl. gasoline direct injection 2.0 ltr. turbo 4V engine
	Tool Number	Tool Name	Application	Status	Model
	3418	CAMSHAFT SETTING GAUGE (DIESEL)	Use to adjust the position of the camshaft when setting injection pump timing or when reassembling cylinder head.		VW Engine: ALH



-Cylind	der Head,	Valve Drive			
K	Tool Number 10-208	Tool Name VALVE SHIM PLIERS	Application Removes valve adjustment shims from VW - All/AUDI water cooled models with mechanical lifter assemblies.	Status	Model VW, AUDI - All 1988 and newer
	Tool Number T10092	Tool Name TENSIONING BOLT	Application Used for loosening V-belt tightening device.	Status NEW	Model 4 Cyl gas, and diesel
P.	Tool Number 3362	Tool Name VALVE SPRING COMPRESSOR	Application Used when removing valve springs on 4 Cyl. 1.8L, turbo 5-valve AUDI A4 and Passat B5.	Status	Model 1.8L, turbo 5-valve AUDI A4 and Passat B5.
	Tool Number 2036	Tool Name VALVE SPRING ADJUSTABLE CROSS BAR	Application Use with 541/1 to remove and install valve springs. Replaces 541/2.	Status	Model AUDI - All to 199 AAN, AAH, AFC, VW - All
	Tool Number 541/1	Tool Name VALVE SPRING COMPRESSION LEVER	Application Use to compress valve springs, use with #2036 and #541/5 or #541/6	Status	Model AUDI - 3A, NG, 7A, AAN, AAH, AFC, APB, AHA, ATQ, VW - All Water Cooled
N. C.	Tool Number 541/5	Tool Name VALVE SPRING PRESSURE PIECE	Application Use with #541/1 and #2036 to compress valve springs.	Status	Model VW, AUDI - 3A, NG, 7A, AAN, AAH, AFC, APB, AHA, ATQ, VR6
	Tool Number 541/6	Tool Name VALVE SPRING PRESSURE PIECE	Application Use with #541/1 and #2036 to compress valve springs. on 6 cyl. TDI engines.	Status	Model All TDI DIESEL, AUDI - 80, A3, S3 A4, A6, TT, Cabriolet, VW - Lupo, Polo/Classic, Caddy, Golf, Bora, Beetle, Passat, Touran, Sharan, Transporter
-	Tool Number 3365	Tool Name VALVE STEM SEAL DRIVER	Application Used for pressing the valve shaft seal on the valve guide.	Status	Model AUDI - APB, AHA ATQ, AVK, ART, AWN, BBD



15-Cylind	der Head,	Valve Drive			
5	Tool Number 546	Tool Name VALVE TAPPET LEVER	Application Preloads tappets for easy removal of valve adjustment shims. Also see #10-208. Use #2078 for later models.	Status	Model VW - All 4 cylinder engines to 1985
	Tool Number 2078	Tool Name VALVE TAPPET LEVER	Application Preloads tappets for easy removal of valve adjustment shims. Also see #10-208. Use #546 for earlier models. NOT FOR MODELS EQUIPPED WITH HYDRAULIC LIFTERS.	Status	Model VW - All (Gas 1981 and newer Diesel 1983 and newer), AUDI - 4000, 5000 except hydraulic lifter types
	Tool Number VAG-CPK	Tool Name IGNITION COIL PACK PULLER KIT (4)	Application This kit contains all the ignition coil pullers for servicing inegrated coil, powerstage sparkplugs. Includes: #T10166, #T10094A, #T10095A and #T40039	Status NEW	Model VW 8 and 12 CYL - AWA, ASN, BBK, VW Polo,golf 1.4, 1.6i, Caddy 1.4i, Bora, 1.4L, 1.6L, Passat,Touran 1.6L Phaeton, Transporter T4, 5 And 6 cyl, Golf, Bora, 4 and 5 cyl. Passat, 6 cyl, Sharan, Touareg, Phaeton
	Tool Number AS4990	Tool Name COIL PACK PULLER KIT	Application For Direct Ignition (final output stage) - Coil on Plug applications. 4 Inter-changeable heads covering huge range of VAG engines in one kit. Using right tool AVOIDS DAMAGE to plastic coil head. Kit includes special LOCKING MECHANISM DEPRESSOR Tool.	Status NEW	Model VW/AUDI - 1.2 TO 6.0 Liter engines
	Tool Number T10094A	Tool Name IGNITION COIL OUTPUT STAGE PULLER	Application Introduction of the new ignition coil with final output stage 036 905 715 C a new puller #T10094A is necessary. Special Tool #T10094A fully covers the previous function of #T10094.	Status NEW	Model VW - Polo, Golf, Caddy, Bora, Passat, Touran, Phaeton, Transporter. 1.4L 1.6L
5	Tool Number T10095A	Tool Name IGNITION COIL PULLER	Application For removing and assembly of ignition coils with final output stage. 2.8-liter, VR6,4-valve engines.	Status NEW	Model VW - VR6 Engine



		A 10 0	01 1	
Tool Nur T10166		Application Used for removal and fitting of ignition coils with final output stage. Used on 8-cyl. (W8) and 12-cyl. (W12 injection engines)	Status NEW	Model VW - Passat 1997 and earlier, Phaeton 2003 and earlier, 8-cyl. (W8) and 12-cyl
Tool Nur	mber Tool Name	Application	Status	Model
T40039	IGNITION COIL PULLER	Used for removal and assembly of ignition coils with final output stage.	NEW	AWA, ASN, BBK
Tool Nur	mber Tool Name	Application	Status	Model
3070	HEAD ALIGNMENT KIT	Speeds installation of cylinder heads. Includes handle and guide pins in 11mm and 12mm.	Otatus	VW, AUDI - All except Vanagon
Tool Nur	mber Tool Name	Application	Status	Model
AS4394	CAMSHAFT & INJECTION PUMP GEAR HOLDING/TURNING TOOL	Use to counter-hold camshaft or injection		AUDI, VW - AII
Tool Nur	mber Tool Name	Application	Status	Model
AS4844	COUNTERHOLD TOOL - UNIVERSAL	Used to turn crankshaft when checking timing. Also used to counterhold oil pump and camshaft chain sprocket. Same as VW #T10172.TOUAREG V10 and can be used in place of #AS4394. Especialy for 4 cyl. Common Rail diesel engines.	NEW	AUDI, VW - AII
Tool Nur	mber Tool Name	Application	Status	Model
3199	LOCATING FIXTURE-CAMSHAFT V8	Use to position camshaft during reassembly to insure correct timing position.		AUDI - V8
Tool Nur	mber Tool Name	Application	Status	Model
2065A	CAMSHAFT LOCK	Holds cam in place during R&R of injection pump and timing belt and while setting timing on diesel and some gas engines.		VW - 1V, 1Z, AAB, ACV, AHU, ALH, AWP, AWV, CS, CY, DE, MD, ME, MF, AAZ, AUDI - Diesel
Tool Nur	mber Tool Name	Application	Status	Model
	OIL SEAL DRIVER	Installs crankshaft pulley, camshaft and		VW - Golf, Rabbit,



15-Cylind	der Head,	Valve Drive			
	Tool Number 2085	Tool Name SEAL PULLER - 32mm	Application Removes balance shaft and camshaft oil seals. Replaces #2002, #10-219 and #10-221 for most applications. See also #3240 & #3203.	Status	Model AUDI - 5000 1984and earlier, AAN, AAH, AFC, APB, AHA, ATQ, ART, AWN, BBD, VW - Golf, Jetta and earlier1985, Fox, Quantum,
					Scirocco
	Tool Number 3203	Tool Name SEAL REMOVER - 35mm	Application Removes front crankshaft (pulley) seal at the vibration damper. Used with seal installer #3202 and #2003/3. See #2085 for earlier models.	Status	Model VW - VR6, AUDI - AAN, AAH, AFC, APB, AVK, V8
	Tool Number	Tool Name	Application	Status	Model
	3240	SEAL PULLER - 35mm LONG BODY	Removes left and right front camshaft oil seals. Use with #2085/1 to remove left rear camshaft seal. Also see #2085 and #3203.		AUDI - AAH, AFO APB, AHA, ATQ, ART, AWN, BBD VW - VR6
	Tool Number 3241	Tool Name SEAL INSTALLER	Application Installs left and right front camshaft oil seals. Use with remover #3240.	Status	Model AUDI - AAH, AFO APB, AHA, ATQ, ART, AWN, BBD
17-Lubrio	cation Sys	stem			
	Tool Number 103-0209	Tool Name OIL FILTER WRENCH - 74mm	Application 14 POINT 74mm 3/8" drive socket type filter remover for spin on fuel filters. Reinforced construction and side lock bolts to remove the most stubborn filters. Also see #H2169-1 and H2168, and 4474 for diesel models.	Status	Model All except Fox & Diesel
	Tool Number	Tool Name	Application	Status	Model
	4474	OIL FILTER WRENCH	Removes MANN, KNECHT and MAHLE filters with slotted bottoms. These filters, with knurled sides, are found on Diesels and some late model Gas models.		Diesel Only
110	Tool Number	Tool Name	Application	Status	Model
	T40001	CAMSHAFT SPROCKET PULLER	Use this special puller to remove the camshaft sprockets on a variety of VW and Audi camshafts Includes 17mm and 23mm pulling arms. Replaces #3032.	NEW	AUDI - APB, ART AWN, BBD, VW - 1Z,



7-Lubrio	cation Sys	tem			
1	Tool Number	Tool Name	Application	Status	Model
	T10058	BALL ALLEN SOCKET - 5mm	Special long 5mm ball Allen socket for removal and installation of oil pan bolts on 5-cylinder diesel engine. Replaces #3249.	NEW	VW, AUDI - AII
	Tool Number	Tool Name	Application	Status	Model
	AS6050	OIL FILTER REMOVER	Special socket utilizes old timing belt to act as an oil filter remover.	NEW	AUDI, VW - AII
9-Coolir	ng System)			
	Tool Number	Tool Name	Application	Status	Model
	T40098	BELT TENSIONER LOCK	For locking toothed belt tensioning element.	NEW	4-cyl. gasoline direct injection 2.0 ltr. turbo 4V engine
1	Tool Number	Tool Name	Application	Status	Model
S. S	AS4765	AUXILIARY/SERPENTIN E BELT TOOL SET	Designed to overcome restricted working space in this area of the engine compartment. Long handled, and incorporates a Ratchet. Drive. Complete with 13, 14, 15, 16 & 18mm sockets PLUS 3/8" & 1/2" drives. Belt Remover/Installer provides reach and maneuverability to thread the belt around the pulley system.	NEW	AUDI, VW - AII
	Tool Number	Tool Name	Application	Status	Model
1	3299	RIBBED BELT INSTALLER	Removes and installs ribbed V-belts on the generator. Use with #3299/1 for AVK engine	NEW	AUDI - A4, A6, A8 TT, AVK, VW - Passat 1994 and newer, Golf 1992 and newer,
	Tool Number	Tool Name	Application	Status	Model
S.	3299/1	RIBBED BELT RELEASE TOOL END	Removes and installs ribbed V-belts on the generator. Use with #3299 for AVK engine	NEW	AUDI - 6 Cyl. AV
	Tool Number	Tool Name	Application	Status	Model
TENNI ANT	FZ41	RADIATOR CORE/RESERVOIR ADAPTER	Use with a standard U.S. pressure tester such as Stant, Blue Point or Napa to check for leakage of radiator core/reservoir.1998 AND NEWER	NEW	AUDI, VW - All 1999 and newer
	Tool Number	Tool Name	Application	Status	Model
	FZ42	RADIATOR CORE/RESERVOIR CAP ADAPTER	Use with a standard U.S. pressure tester such as Stant, Blue Point or Napa to check for leakage of radiator caps .1998 AND NEWER	NEW	AUDI, VW - All 1999 and newer



Cooling Syst	tem			
Tool Numl	ber Tool Name	Application	Status	Model
FZ30	RADIATOR CAP ADAPTER	Use with a standard U.S. pressure tester such as Stant, Blue Point or Napa to check leakage and opening pressure of micro type caps.		AUDI, VW - AII 1989 to 1998
Tool Numl	ber Tool Name	Application	Status	Model
FZ31	RADIATOR CAP ADAPTER	Use with a standard U.S. pressure tester such as Stant, Blue Point or Napa to check for leakage of radiator core/reservoir.		AUDI, VW - AII 1989 to 1998
Tool Numl	ber Tool Name	Application	Status	Model
FZ22	RADIATOR CORE/RESERVOIR ADAPTER	Use with a standard U.S. pressure tester such as Stant, Blue Point or Napa to check leakage and opening pressure of core with micro type caps. 1990-1998 see FZ41 and FZ42 for newer models		AUDI - All pre 1989
Tool Numl	ber Tool Name	Application	Status	Model
FZ23	RADIATOR CAP ADAPTER	Use with a standard U.S. pressure tester such as Stant, Blue Point or Napa to check for leakage of radiator cap. 1990-1998 see FZ41 and FZ42 for newer models		All 1990 to 1998
Tool Numl	ber Tool Name	Application	Status	Model
VAG1590	COOLANT PUMP WRENCH	Use to loosen and tighten bolts on coolant pump.		VR6 Engine
Tool Numl	ber Tool Name	Application	Status	Model
3312	VISCOSITY FAN WRENCH	Use to loosen and tighten viscosity fan. V6 and V8 models from 1998. Use with Torque wrench #ST735/20 and insert #VAG1332/1.		AUDI - AAN, AA AFC, APB, AHA ATQ, AVK, ART AWN, BBD
Tool Numl	ber Tool Name	Application	Status	Model
3212	SPANNER WRENCH	Use to remove and install the viscous clutch on radiator fan and central hydraulic pump pulley.		AUDI - AAN, AP AHA, ATQ, ART AVK, AAH, AWN BBD, S4, S6, A8
A Tool Numl	ber Tool Name	Application	Status	Model
B2001	DRIVE BELT TENSIONER REMOVER	Special bolt for removing drive belt tensioner on VR6 engines.		VR6 Engine



20-Fuel S	Supply				
A A	Tool Number	Tool Name	Application	Status	Model
34	T40068A	FUEL SENDER WRENCH	Used for removing and installing union nut on fuel gauge sender. Tool T40068A supercedes tool T40068.		AUDI - A6 2005 and earlier, A8 1994 and earlier, A8 2003 and earlier A6 2005 and earlier, A5 2007
	Tool Number	Tool Name	Application	Status	Model
	3217	FUEL SENDER WRENCH	Removes and installs 139mm fuel gauge sending unit retainer nut.		VW - VR6 Engine AUDI - A4, A6
6.	Tool Number	Tool Name	Application	Status	Model
	3307	FUEL PUMP WRENCH	Wrench for removing and installing the fuel pump.		AUDI - 80, 90 Quattro, 100 Turbo 1991 and earlier, A4 from 2001, A8 from 2003, TT from 2001, VW Passat 1997-2006
	Tool Number	Tool Name	Application	Status	Model
	2012A	FUEL SENDER WRENCH	Special fuel sending unit socket allows easy removal and installation.		VW - Rabbit, Jetta, GTI 1984 and newer, AUDI 4000
-	Tool Number	Tool Name	Application	Status	Model
0	3214	FUEL PUMP WRENCH	Removes and installs fuel pump on models to 1997.		100, 200, V6, V8
	Tool Number	Tool Name	Application	Status	Model
	ST12975	HOSE CLAMPS - 25mm	Use to close fuel line during fuel tank service. DO NOT USE ON FUEL HOSES AFTER 1997 MODELS.		VW, AUDI - All up to 1997
23-Diese	I Injection	System			
	Tool Number	Tool Name	Application	Status	Model
	AS4740	GAS & DIESEL LOCKING KIT	Comprehensive kit for locking pumps,	NEW	All TDI DIESEL, AUDI - 80. A3. S3

23-Diese	I injection	System			
	Tool Number	Tool Name	Application	Status	Model
	AS4740	GAS & DIESEL LOCKING KIT	Comprehensive kit for locking pumps, cams and pulleys during belt tensioning fo adjusting and aids in setting timing. 1.7 & 1.9D/SDi/TDi Diesel Engines & 1.6-2.0 gasoline Engines. Includes: #2064, #2065A, #3359, #3369, #T10098A, #T10092, #T40011 & #V159	NEW	All TDI DIESEL, AUDI - 80, A3, S3, A4, A6, TT, Cabriolet, VW - Lupo, Polo/Classic, Caddy, Golf, Bora, Beetle, Passat, Touran, Sharan, Transporter



23-Diesel	Injection	System			
	Tool Number B611-0421	Tool Name COMMON RAIL INJECTOR BACKFLOW TESTER	Application Use to measure fuel return rate from injectors in common rail diesels. Includes adapters and 6 graduate cylinders and 6 graduated bottles.	Status	Model AUDI, VW - AII PUMPE DIESEL
	Tool Number	Tool Name	Application	Status	Model
	AS4840	PUMP DUESE DIESEL TIMING TOOL KIT	A comprehensive kit for locking pumps, cams and pulleys during belt tensioning or adjusting and aids in setting timing for gasoline and 1.2Tdi,1.4Tdi,1.9Tdi,2.0Tdi PD Diesel Engines.	NEW	AUDI - 80, A3, S3 A4, A6, Cabriolet; VW - Golf, Bora, Beetle, Fox, Passat, Transporter, Lupo, Polo/Classic, Caddy, Touran, Sharan
	Tool Number	Tool Name	Application	Status	Model
	AS4394	CAMSHAFT & INJECTION PUMP GEAR HOLDING/TURNING TOOL	Use to counter-hold camshaft or injection pump gear to allow removal and installation of retaining nut/bolt(s). See tensioner tools #3387, T40011, T10020.		AUDI, VW - AII
	Tool Number	Tool Name	Application	Status	Model
24"	AS4844	COUNTERHOLD TOOL - UNIVERSAL	Used to turn crankshaft when checking timing. Also used to counterhold oil pump and camshaft chain sprocket. Same as VW #T10172.TOUAREG V10 and can be used in place of #AS4394. Especialy for 4 cyl. Common Rail diesel engines.	NEW	AUDI, VW - AII
111	Tool Number	Tool Name	Application	Status	Model
	AS4395A	BELT TENSION GAUGE	Allows testing of belts to determine whether replacement is necessary or new belt tension is correct. Measures belt tension on all diesel models. Use with #V159 or #T10020	NEW	AUDI, VW - Diese
11	Tool Number	Tool Name	Application	Status	Model
	T40001	CAMSHAFT SPROCKET PULLER	• • • • • • • • • • • • • • • • • • • •	NEW	AUDI - APB, ART, AWN, BBD
	Tool Number	Tool Name	Application	Status	Model
	M500	GLOW PLUG ANALYZER	Use to test 12 volt glow plug systems in late model diesel	NEW	AUDI, VW - AII DIESEL



23-Diese	I Injection	System			
X =	Tool Number M502	Tool Name DIESEL FUEL PRESSURE METER	Application Measures the diesel fuel pressure in high pressure CDI type engines. Measures from the cars fuel pressure sensor.	Status NEW	Model AUDI, VW - AII PUMPE DIESEL
)	Tool Number	Tool Name	Application	Status	Model
	M70TE	DIESEL COMPRESSION GAUGE - 1000 psi	Direct reading compression gauge with hose and quick connect adapter for diesel engines.		VW, AUDI - Diese
	Tool Number	Tool Name	Application	Status	Model
2	M70TE/1	BOSCH INJECTION NOZZLE ADAPTER - ALL EUROPEAN			VW, AUDI - Diese
0	Tool Number	Tool Name	Application	Status	Model
	M70TE/2	BOSCH GLOW PLUG 12X1.5mm - LATE MODELS			AUDI - Diesel
	Tool Number	Tool Name	Application	Status	Model
	M70TE/2A	BOSCH GLOW PLUG 12X1.5mm - LATE MODELS			Diesel
	Tool Number	Tool Name	Application	Status	Model
	V159	BELT TENSION WRENCH - 2 PIN	Adjusts tension on timing (spur) belt.		All Diesel, Gas Engines 1985 and earlier
	Tool Number	Tool Name	Application	Status	Model
	2064		Holds diesel injection pump gear during R&R of timing belt and injection pump.		1V, 1Z, AAB, AC\ AHU, AWP, AWV CS, CY, DE, MD, ME, MF
-	Tool Number	Tool Name	Application	Status	Model
	2065A	CAMSHAFT LOCK	Holds cam in place during R&R of injection pump and timing belt and while setting timing.		1V, 1Z, AAB, AC\ AHU, AWP, AWV CS, CY, DE, MD, ME, MF
-	Tool Number	Tool Name	Application	Status	Model
Sec.	2066	DIESEL DIAL GAUGE ADAPTER	Use to check and adjust injection pump timing. Use with #20A dial indicator.		1V, 1Z, AAB, ACV AHU, AWP, AWV, CS, CY, DE, MD, ME, MF



23-Diese	Injection	System			
	Tool Number	Tool Name	Application	Status	Model
F	20A	DIAL INDICATOR - 5mm RANGE/.01mm ACCURACY	'Midget' dial indicator with revolution counter, flat backing, knurled bezel, 8mm shank for European stands and 40mm diameter face. Ideal for tight locations such as diesel injection pumps.		AUDI, VW - AII
	Tool Number	Tool Name	Application	Status	Model
	3418	CAMSHAFT SETTING GAUGE (DIESEL)	Use to adjust the position of the camshaft when setting injection pump timing or when reassembling cylinder head.		Engine: ALH
	Tool Number	Tool Name	Application	Status	Model
12 /1	T10053	ASSEMBLY TOOL	Guide sleeve and compression sleeve for installing the crankshaft sealing ring. Used on diesel 3 & 4 cyl. Diesel engines with pump injector.	NEW	3 & 4 Cyl. Diesels
	Tool Number	Tool Name	Application	Status	Model
	3359	DIESEL PUMP PIN	Use to test diesel fuel pump timing on diesels with a divided pump gear. TDI Diesel, ECO Diesel.		Polo 1995 and earlier, Golf, Jetta 1992 and earlier, Passat 1988 and earlier, VW Engines: AAZ, ALH, BEW, BHW 10/94 and later
	Tool Number	Tool Name	Application	Status	Model
E C	ST51-27	DIESEL INJECTOR SOCKET - 27mm EXTRA DEEP	Special relief cut inside accommodates small leakage return tubes.		1V, 1Z, AAB, ACV AHU, AWP, AWV, CS, CY, DE, MD, ME, MF, AAZ
*compatible accommon	Tool Number	Tool Name	Application	Status	Model
8	US2568	DIESEL PUMP MOUNT BOX WRENCH - 13mm	Special 'L' wrench to access injection pump mount screws.		1V, 1Z, AAB, ACV AHU, AWP, AWV, CS, CY, DE, MD, ME, MF, AAZ
	Tool Number	Tool Name	Application	Status	Model
	3035	WRENCH - 17mm	Remove and install injection fittings, lines and pipes.		AUDI, VW - Diesel
24-Fuel I		ystem (Motro			
	Tool Number	Tool Name	Application	Status	Model
14年度	M99	LAMBDA CONTROL	Open/closed loop tester allows analysis of		All O2 Sensor

24-Fuel II	24-Fuel Injection System (Motronic)							
	Tool Number	Tool Name	Application	Status	Model			
	M99	LAMBDA CONTROL TESTER	Open/closed loop tester allows analysis of O2 Lambda feedback loop. Use to set CO level, check oxygen sensor and ECU for proper rich/lean response. Auto senses Titania or Zirconia O2 sensors.		All O2 Sensor Equipped			



24-Fuel Ir	njection S	ystem (Motro	nic)		
	Tool Number M501	Tool Name THROTTLE POTENTIOMETER TESTER	Application Test the throttle potentiometer used in all late model	Status NEW	Model AUDI, VW - All TP type engines
	Tool Number 1318-R	Tool Name FUEL INJECTION PRESSURE GAUGE - ECONOMY KIT	Application Checks charging (supply), running and leakage pressures of all types of injection systems. Includes: Gauge (160psi/1100kpa), 3-way switch, hoses and fittings and storage case.	Status	Model AUDI, VW - AII
	Tool Number OBD2-BOB	Tool Name OBD-II BREAK OUT BOX	Application This 14062 break out how allows access to	Status NEW	Model All Models from 1996 to the present.
	Tool Number B7205J	Tool Name TERMINATOR	Application The Terminator is a superior Logic probe combining the features of a DMM and oscilloscope but simplifying the display for technicians that want to find the pulse but don?t need the to see the trace. Particularly useful for tracing CAN signals.	Status NEW	Model VW, AUDI - AII
	Tool Number B1630	Tool Name RESISTANCE SUBSTITUTION BOX	Application Resistance substitution box allows testing and calibration of dash gauges, injection system sensors, cruise control, and anti theft systems.	Status	Model AUDI, VW - AII
25-Fuel Ir	njection S	ystem (CIS, D	igifant)		
	Tool Number 1318MASTER	Tool Name FUEL INJECTION PRESSURE TEST - MASTER KIT	Application Checks charging (supply), running and leakage pressures of all types of injection systems. Includes: Gauge (160psi/1100kpa), 3-way switch, all hoses, all fittings and storage case.	Status	Model AUDI, VW - AII
	Tool Number	Tool Name	Application	Status	Model
	M99	LAMBDA CONTROL TESTER	Open/closed loop tester allows analysis of O2 Lambda feedback loop. Use to set CO level, check oxygen sensor and ECU for proper rich/lean response. Auto senses Titania or Zirconia O2 sensors.		All O2 Sensor Equipped
	Tool Number	Tool Name	Application	Status	Model
	1123/1	ALLEN SOCKET - 11mm	11mm Allen socket for plastic injector inserts- GTI		GTI



Phone: 800-848-6657 Fax: 941-927-1612

<mark>25-Fuel In</mark>	jection Sy	ystem ((CIS, D	igifant)
-------------------------	------------	---------	---------	----------



Tool Number	Tool Name	Application	Status	Model
1123/2	ALLEN SOCKET - 12mm	12mm Allen socket for plastic injector		VW
		inserts - VW		



Tool Number	Tool Name	Application	Status	Model
1123/3	ALLEN SOCKET - 13mm	13mm Allen socket for plastic injector		AUDI
		inserts - AUDI		



Tool Number	Tool Name	Application	Status	Model
1123/4	CIS INJECTOR PULLER	Use to remove CIS and CIS/E injectors.		VW, AUDI - AII



Tool Number	Tool Name	Application	Status	Model
B1630	RESISTANCE	Resistance substitution box allows testing		AUDI, VW - AII
	SUBSTITUTION BOX	and calibration of dash gauges, injection		
		system sensors, cruise control, and anti		

theft systems.

26-Exhaust System/emission Controls



	Tool Number	Tool Name	Application	Status	Model
N	3049A	EXHAUST CLIP SPREADER	Remove and install exhaust manifold spring clips. See 3140A.		Golf, Jetta, GTI, Rabbit, Scirocco, Passat (Diesel 1981 and earlier, Gas 1985 and earlier)

27-Electrical - Starter, Alternator, Battery



•	Tool Number	Tool Name	Application	Status	Model	
	AS4765	AUXILIARY SERPENTINE BELT TOOL SET	Designed to overcome restricted working space in this area of the engine compartment. Long handled, and incorporates a Ratchet. Drive. Complete with 13, 14, 15, 16 & 18mm sockets PLUS 3/8" & 1/2" drives. Belt Remover/Installer provides reach and maneuverability to thread the belt around the pulley system.	NEW	AUDI, VW - AII	

			thread the best around the pulley system.		
	Tool Number	Tool Name	Application	Status	Model
1	3299	RIBBED BELT INSTALLER	Removes and installs ribbed V-belts on the generator.		VW - Polo 1995 and earlier, Golf, Jetta 1992 and earlier, Passat 1988 and earlier, Corrado (VR6), T4 Eurovan



Phone: 800-848-6657 Fax: 941-927-1612

Status

Status

NEW



Tool Number Tool Name CLUTCH RELEASE 3299/1 **TOOL END**

Application Use to release clutch when removing clutch master cylinder ON 8 Cyl. AVK Model AUDI - 6 Cyl. AVK,



Tool Number Tool Name ALTERNATOR PULLEY AS4955 REMOVER/INSTALLER

Application Specialized kit of Sockets and Adaptors required to remove and install 'freewheel' alternator pulley on popular alternator makes, including Bosch, Valeo, Magneti Marelli, Denso etc. Kit includes M10XZN, T50 and M8 Hex. Sockets plus Adaptors required to locate and remove pulley.

Model AUDI, VW - AII



Tool Number Tool Name ALTERNATOR PULLEY B3400 R&R KIT

Application Two piece alternator pulley remover/installer for VW and Audi with free-wheel pulley. Spline with 10mm XZN.

Model **Status**





Tool Number Tool Name MUTLI-TOOTH 3400 **ADAPTER**

Application Used for removal and installation of pulley with free-wheel. Use with T50 TORX.

Status Model NEW

AUDI - TT

28-Ignition System



Tool Number Tool Name VAG-CPK

Application

COIL PACK PULLER KIT This kit contains all the ignition coil pullers for servicing inegrated coil, powerstage sparkplugs. Includes: #T10166, #T10094A, #T10095A and #T40039

Status Model

NEW

VW 8 and 12 CYL - AWA, ASN, BBK, VW Polo, golf 1.4, 1.6i, Caddy 1.4i, Bora. 1.4L. 1.6L. Passat.Touran 1.6L Phaeton, Transporter T4, 5 And 6 cyl, Golf, Bora, 4 and 5 cyl. Passat, 6 cyl. Sharan, Touareg, **Phaeton**



Tool Number

AS4990

Tool Name

Application

COIL PACK PULLER KIT For Direct Ignition (final output stage) - Coil NEW on Plug applications. 4 Inter-changeable heads covering huge range of VAG engines in one kit. Using right tool AVOIDS DAMAGE to plastic coil head. Kit includes special LOCKING MECHANISM DEPRESSOR Tool.

Status

VW/AUDI - 1.2 TO 6.0 Liter engines

Model



T	To al Manue	Annlingtion	Otest	Model
Tool Numb	COIL OUTPUT STAGE PULLER	Application Introduction of the new ignition coil with final output stage 036 905 715 C a new puller #T10094A is necessary. Special Tool #T10094A fully covers the previous function of #T10094.	NEW NEW	Model VW - Polo, Golf, Caddy, Bora, Passat, Touran, Phaeton, Transporter. 1.4
Tool Numb		Application	Status	Model
T10095A	COIL OUTPUT STAGE PULLER	Used for removal and fitting of ignition coils with final output stage.	NEW	VW - Phaeton 2003, Golf 1998, Bora 1999, Sharan 1996, Passat 1997
Tool Numb	per Tool Name	Application	Status	Model
T40039	COIL PULLER	Used for removal and assembly of ignition coils with final output stage.	NEW	AWA, ASN, BBK
Tool Numb	per Tool Name	Application	Status	Model
T10166	COIL OUTPUT STAGE PULLER	Used for removal and fitting of ignition coils with final output stage. Used on 8-cyl. (W8) and 12-cyl. (W12 injection engines)		VW - W8 and W1 Engines
Tool Numb	per Tool Name	Application	Status	Model
B7205J	TERMINATOR	The Terminator is a superior Logic probe combining the features of a DMM and	NEW	VW, AUDI - AII
		oscilloscope but simplifying the display for technicians that want to find the pulse but don?t need the to see the trace. Particularly useful for tracing CAN signals.		
Tool Numb	per Tool Name	technicians that want to find the pulse but don?t need the to see the trace.	Status	Model
Tool Numb T10112	per Tool Name SPARK PLUG WIRE TOOL	technicians that want to find the pulse but don?t need the to see the trace. Particularly useful for tracing CAN signals.	Status NEW	Model AEG, AVH, AZG, BBW, BDC, BEV, BGD
T10112 Tool Numb	SPARK PLUG WIRE TOOL Der Tool Name	technicians that want to find the pulse but don?t need the to see the trace. Particularly useful for tracing CAN signals. Application Special tool for removing and installing spark plug wires in engines with deep spark plug ports. Replaces #3277A for 4 cylinder models. Application	NEW Status	AEG, AVH, AZG, BBW, BDC, BEV, BGD
T10112	SPARK PLUG WIRE TOOL	technicians that want to find the pulse but don?t need the to see the trace. Particularly useful for tracing CAN signals. Application Special tool for removing and installing spark plug wires in engines with deep spark plug ports. Replaces #3277A for 4 cylinder models.	NEW Status	AEG, AVH, AZG, BBW, BDC, BEV, BGD
T10112 Tool Numb T10029 tch	SPARK PLUG WIRE TOOL Der Tool Name SPARK PLUG CONNECTOR TOOLS	technicians that want to find the pulse but don?t need the to see the trace. Particularly useful for tracing CAN signals. Application Special tool for removing and installing spark plug wires in engines with deep spark plug ports. Replaces #3277A for 4 cylinder models. Application Used when removing / installing spark plug wire connectors. Updated version that replaces #3277A.	Status NEW	AEG, AVH, AZG, BBW, BDC, BEV BGD Model AUDI, VW - AII
T10112 Tool Numb T10029	SPARK PLUG WIRE TOOL Der Tool Name SPARK PLUG CONNECTOR TOOLS	technicians that want to find the pulse but don?t need the to see the trace. Particularly useful for tracing CAN signals. Application Special tool for removing and installing spark plug wires in engines with deep spark plug ports. Replaces #3277A for 4 cylinder models. Application Used when removing / installing spark plug wire connectors. Updated version that	NEW Status	AEG, AVH, AZG, BBW, BDC, BEV, BGD



	Tool Number	Tool Name	Application	Status	Model
	547	CLUTCH PILOT DISK	Centers clutch on older models. Transmissions 020, 02K. See #3178 for later models.		VW - 1984 to 199 Transmissions 020, 02K.
	Tool Number	Tool Name	Application	Status	Model
	3178	CLUTCH ALIGNMENT DISK	Centers clutch for easy installation when assembling the clutch on the 16 valve engine. See #547 for earlier models.		VW - All 16 Valve Engines 1992 an NEWERr
150	Tool Number	Tool Name	Application	Status	Model
	3151	CLUTCH CABLE FIXTURE	Positions self adjusting clutch cable at transmission.		Golf, Jetta, Scirocco 1985 and newer, AUDI A2, A4, A6 Front and 4 wheel driv
- 40	Tool Number	Tool Name	Application	Status	Model
	3176	CENTERING MANDREL	Centers drive plate and installs pilot needle bearing.		AUDI - 80, 90
	Tool Number	Tool Name	Application	Status	Model
	3309	CLUTCH RELEASE TOOL	Use to release clutch when removing clutch master cylinder		VW - New Beetle from 1999, Golf, Jetta (VR6) 1992 and newer
	Tool Number	Tool Name	Application	Status	Model
-	3318	CLUTCH RELEASE TOOL	Allows easy release of the connection between the clutch master cylinder and the clutch pedal. Transmissions 02A, 02K,		VW - Passat 199 and newer.
			02C, 020, 02J		
	Tool Number	Tool Name	Application	Status	Model
	Tool Number 3190A	Tool Name CENTERING MANDREL		Status	Golf, Jetta, Passat, Corrado,
			Application Centers drive plate when assembling	Status Status	Golf, Jetta, Passat, Corrado, T4 Eurovan 1991



<mark>2-Torq</mark> u	e Convert	tor			
X	Tool Number 4452	Tool Name PULLER	Application Removes torque converter bushing. Transmissions (087, 089, 089E).	Status	Model AUDI, VW - AII
4-Manua	al Transm	ission			
	Tool Number T40054	Tool Name PULLER	Application Used for removing and installing selector shaft. 6-speed manual gearbox 0A3, 4-wheel drive	Status NEW	Model AUDI - A4, A6 2001 and newer
	Tool Number	Tool Name	Application	Status	Model
	T10027A	ADJUSTING PIN	Used for adjustment of the gearbox lever on 5 speed manual gearbox 02J, 0A4, 0AF, 0AG, 0AJ, 02S, 02P	NEW	AUDI - TT, VW -Golf 2005 and newer
• •	Tool Number	Tool Name	Application	Status	Model
	T10107A	SOCKET WITH LONG BIT 6mm	For removing and installing right-hand stub shaft. Special tool T10107A 6mm supersedes tool T10107 6-speed manual gearbox 0A5, 4-wheel drive, 6-speed manual gearbox 02N.	NEW	VW - Transporter 2004/ Sharan 1996 6-speed manual
	Tool Number	Tool Name	Application	Status	Model
1	T40054/1-2	ASSEMBLY TOOL	Running gear front and 4-wheel drive.	NEW	6-speed manual gearboxes OA2 and OA3
	Tool Number	Tool Name	Application	Status	Model
0	T40105	THRUST PIECE	Used for renewing propshaft flange oil seal on 6-speed manual gearbox 02X, 4-wheel drive.		O2X 4WD
- 0	Tool Number	Tool Name	Application	Status	Model
0	T40106	THRUST PIECE	Used for renewing propshaft flange oil seal on 6-speed manual gearbox 02X, 4-wheel drive.	NEW	O2X 4WD
	Tool Number	Tool Name	Application	Status	Model
V.	391	FLANGE PULLER	Remove and install universal drive flange on manual and automatic transmissions. See also 3109.		AUDI, VW - AII



Phone: 800-848-6657 Fax: 941-927-1612

34-Manua	al Transm	ission	
-	Tool Number	Tool Name	Application



Tool Number	Tool Name	Application	Status	Model
409	PUNCH	Press punch for various transmission, engine and axle operations.		AUDI - AII



Tool Number	Tool Name	Application	Status	Model
2062	SEAL DRIVER	Installs drive shaft flange oil seal and side cover seal.		AUDI - 4000, 4000 Quattro, 5000 1984 and earlier, VW - Quantum



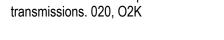
Tool Number	Tool Name	Application	Status	Model
3042	PULLER - GEAR CARRIER HOUSING	Removes transmission case from gear carrier housing in 5 speed transmission (020).		Golf, Jetta, Rabbit, GTI & Scirocco.



Tool Number	Tool Name	Application	Status	Model
3104	SHIFT LINKAGE GAUGE- 020	Allows easy realignment of the gearshift column on cars with 5 speed transmissions 020, O2K		Golf, Jetta 1985 and newer



Tool Number	Tool Name	Application	Status	Model
3285		Allows easy realignment of the gearshift		VW - Golf, Jetta
		column on cars with 5 speed		1992 to 10/1999





Tool Number	Tool Name	Application	Status	Model
3192	SHIFT LINKAGE G	AUGE Use when adjusting shift and selector		Corrado, Passat
		cables on trans. (02A).		



Tool Number	Tool Name	Application	Status	Model	
3276	TRANSMISSION PRESS	Use to install split pin on 01E transmission.		AUDI - \$4/\$6	

35-Manual Transmission - Gears, Shafts, Bearings



Tool Number	Tool Name	Application	Status	Model
2052	PINION HOLDING FIXTURE	Remove and install pinion nut and 1st gear needle bearing on trans. (091).		AUDI - 4000 Quattro, VW - Vanagon



Phone: 800-848-6657 Fax: 941-927-1612

35-Manua	al Transmiss	sion - Gears,	<u>Shafts, Bear</u>	ings
	Tool Number To	ol Name Ar	pplication	Status



Tool Number Tool Name 3059 SPECIAL FORK ADJUSTING WRENCH

Application Adjusts shift fork of 5th gear and unscrews tube out of fork. Transmission (020).

5 Speed Trans. 1979 to 1985

Model

1	
1	

Tool Number Tool Name UNIVERSAL BEARING KK70-2K PULLER

Application Status Universal puller for 7, 8 and 9 ball bearings. Grips outer race for easy removal of housing bearings. Includes #KK70-722 arms.

Model AUDI, VW - AII



Tool Number Tool Name KK70-722 **BALL BEARING PULLER ARMS**

Application 4 arms, 180mm, in length each, 1 spacer ring, good for bearing sizes: 6007, 6008,

6009, 6010, 6013. Use with extractor 70-2.

Model AUDI, VW - AII



Tool Number

Tool Name SPECIAL SOCKET -19mm

Application Seal driver for installing shift shaft oil seal on 4 and 5 speed transmissions (091/1) and (094). Also see 18mm socket #3353.

Status Model

Status

Vanagon



Tool Number 3235

Tool Name Application PRESS DEVICE

Installs ball bearing for drive shaft on manual transmission (01A, 02A, 012) .Replaced by #T10246

Status Model AUDI - 80, 90, S4,

S6, V6, VW -Passat, Corrado



Tool Number Tool Name 3295

OIL SEAL INSTALLER

Application Use to install the oil seal in transmission (01F) gearbox.

Status Model

VW - Eurovan 01F gearbox.



Tool Number 3402

Tool Name Application PRESSURE PIECE

Used for fitting sealing ring output flange/prop shaft. ex:rear C/V drive flange seal and flange on a 03 A4 Quattro 01V

Status Model

Status

01V



Tool Number Tool Name 4463 TDC PLUG SOCKET -27mm

Application Special socket for Top Dead Center plug, gearshift bushing and selector shaft cover.

Rabbit, Jetta, GTI, Golf and Scirocco.

Model

Tool Number Tool Name 244B DRIFT SLEEVE **Application** Installs seals, bearings and spacers. Status Model VW. AUDI - AII

transmission.



Phone: 800-848-6657 Fax: 941-927-1612

Status

Status

35-Manual Transmission - Gears, Shafts, Bearings	
--	--



Tool Number Tool Name Application

30-211A BRACKET R&R of main shaft bearing and assists in removal of rear axle bushings. REPLACES 30-211.

Model VW, AUDI - AII



Tool Number Tool Name 30-506B PRESS SUPPORT Application
Installs pinion needle bearing in gear carrier housing on 4 and 5 speed transmissions (091/1) and (094).

AUDI - Quattro,

Model

VW - Vanagon



Tool Number Tool Name
416B TUBE - 26/37mm

Application
Installs 1st gear needle bearing.

Status Model AUDI, VW - All

37-Automatic Transmission - Controls, Case



Tool Number Tool Name
T10099 BELL HOUSING
SOCKET

Application
Very short format XZN bits for removing/installing bolts from engine to gearbox. 09A/09B 5-speed automatic gearbox. Used for removing/installing connecting link. Used when removing and

installing drive axle

Status Model
NEW 09A/09B 5 speed auto

transmissions



Tool Number Tool Name
VAS5162 ATF FILLER SYSTEM
F/CVT GEARBOX

Application Statu
Used for changing atf and topping up after repair work.

NEW

Status Model
NEW AUDI - CVT transmissions

transmission (O1J)



Tool Number Tool Name 01F-321-431A OIL DIPSTICK Application Statu Auxilliary DIPSTICK for measuring oil level NEW on -pre 1998

Status Model
NEW AUDI 100/A6 pre

1998

.*

Tool Number Tool Name B7200 SHIFT SHAFT

Tool Name Application
SHIFT SHAFT BUSHING Use to install nylon shift shaft bushing.

Status Model AUDI, VW - All

Status

A

Tool Number Tool Name
309 HOLDING PLATE

INSTALLER

Application
To support transmission in conjunction with #351 and #353. Also see #540.

Model

AUDI, VW - AII



8-Auton	naticl Trar	nsmission - G	ears, Shafts, Bearings		
	Tool Number	Tool Name	Application	Status	Model
	T10035	MULTIPOINT SOCKET	Removing and installing front bearing bracket, rear final drive. Very short format XZN bit with guard.	NEW	AUDI, VW - A3 Chassis
A	Tool Number	Tool Name	Application	Status	Model
	T40050	PULLER	Used for removing and installing input shaft on multitronic gearboxes.	NEW	01J
•	Tool Number	Tool Name	Application	Status	Model
	3306A	PRESSURE PIECE	Used when installing shaft seal on 01F and 018 auto. transmission with all wheel drive.		AUDI, VW - 01F and 018 auto. transmission wi all wheel drive
-Differ	ential, Tra	nsaxle Syste	m		
	Tool Number	Tool Name	Application	Status	Model
	388	MEASURING LEVER	Use with #521/4 and dial indicator #20 to adjust ring gear.		AUDI - AII, VW - Fox, Dasher, Quantum
-	Tool Number	Tool Name	Application	Status	Model
	3109	SPRING PLATE HOLDER	Use to hold spring loaded drive shaft flange plate in position in order to install retaining circlip. Includes 8mm and 10mm threaded shafts.	9	Golf, Jetta, Passat, GTI and Scirocco 1985 and earlier
-	Tool Number	Tool Name	Application	Status	Model
	3207	PRESSURE SPINDLE	Use to disassemble outer joints of the front drive shaft.		90, 100 1988-91, 200
1	Tool Number	Tool Name	Application	Status	Model
	3183A	CASTELLATED NUT SOCKET WRENCH	Use to remove retaining nut on bearing ring.		01M
	Tool Number	Tool Name	Application	Status	Model
	3319	DRIVE FLANGE SEAL DRIVER	DRIVE FLANGE SEAL DRIVER Use to push on drive flange oil seal on automatic transmission (096, 01N, 01F).		Automatic Transmission (096, 01N, 01F, 01M)



Phone: 800-848-6657 Fax: 941-927-1612

Status

Status

NEW

NEW

Model AUDI, VW - AII

Model VW, AUDI - AII

39-Differential, Transaxle System



Tool Number	Tool Name	Application	Status	Model
244B	DRIFT SLEEVE	DRIFT SLEEVE Installs seals, bearings		VW, AUDI - AII
		and spacers.		

Tool Number	Tool Name	Application	Status	Model
521/4 LOCKING SLEEVE		Measures differential backlash ring gear. Use with dial indicator #20 and measuring lever #388		AUDI - 4000, 5000, VW -Fox, Dasher, Quantum

ont Wheel Suspension - Axles and Shafts



Tool Number	Tool Name
B234MASTER	UNIVERSAL 4 & 5 BOLT
	HUB PULLER

Application Hydraulically driven axle hub puller

accommodates 4 and 5 hole wheel hubs. Also includes slide hammer for vehicles with limited access.

Tool Name **Tool Number Application** Status Model KK204-1 PITMAN ARM PULLER Heavy duty puller with reinforcing cross AUDI, VW - AII member for removing pitman arms and

drag link arms.



Tool Number	Tool Name
KK128	TIE ROD BALL JOINT
	PULLERS

Application Puller for separating tie rod and steering knuckle ball joints without tearing ball joint

boots. Sizes available 18x36mm, 23x45mm, 29x60mm, 40x60mm and 46x75mm. Please give ball joint diameter when ordering. Mfg. by Kukko of Germany.

6	Tool Number	Tool Name	Application	Status	Model	
	B90T	FRONT WHEEL	On the Car press kit removes and installs		AUDI, VW - AII	
		BEARING PRESS KIT	front wheel bearings with wheel on car.			
			Saves time and makes money. Use with			
			#R90-3 or R2345M			



Fool Number	Tool Name
390-3	FRONT WHEEL HUB
	PULLER

Application On the Car press kit removes and installs **Status** Model AUDI, VW - AII

Tool Number	Tool Name
Γ10205T	WHEEL BEARING KIT
	FOR TOUAREG

Application Used for removing and fitting wheel bearings on Touareg. The assembly tool is used in conjunction with extracter kit #B90T.

Status Model **VW - TOUAREG NEW** 2003 and newer

Page #36 3922 Murdock Ave. Sarasota, FL 34231



40-Front	Wheel Su	spension - A	xles and Shafts		
	Tool Number T40067	Tool Name PLIERS	Application Used for pre-tensioning upper suspension link in wheel bearing housing.	Status NEW	Model AUDI-A6 2001 to 2005
	Tool Number	Tool Name	Application	Status	Model
	T40084	ASSEMBLY TOOL	Used for removing and installing peened triple roller joint AR 2600i. The removal and assembly tool is used in conjunction with special tool VW771	NEW J	Audi A4 2001 and newer
A)	Tool Number	Tool Name	Application	Status	Model
	T10099	BELL HOUSING SOCKET	Very short format XZN bits for removing/installing bolts from engine to gearbox. 09A/09B 5-speed automatic gearbox. Used for removing/installing connecting link. Used when removing and installing drive axle	NEW	09A/09B 5 speed auto transmissions
	Tool Number 409	Tool Name PUNCH	Application Press punch for various transmission, engine and axle operations.	Status	Model VW, AUDI - AII
	Tool Number	Tool Name	Application	Status	Model
	524	SPANNER SOCKET	Two pin spanner socket for removing and installing coil spring on strut and adjusts steering gear. See also 5156/1.		AUDI, VW - All 1984 and newer
	Tool Number	Tool Name	Application	Status	Model
	5156/1	SPANNER SOCKET	Front shock absorber strut bearing retainer nut socket.		VW - Fox
	Tool Number	Tool Name	Application	Status	Model
	2069	DAMPER SOCKET	Use to remove and install threaded cap in front strut which holds shock absorber. See shock strut socket #524.)	AUDI - 4000 Quattro, 5000.
	Tool Number	Tool Name	Application	Status	Model
	3109	SPRING PLATE HOLDER	Use to hold spring loaded drive shaft flange plate in position in order to install retaining circlip. Includes 8mm and 10mm threaded shafts.)	Golf, Jetta, Passat, GTI and Scirocco 1985 and earlier



40-Front	Wheel Su	spension - Ax	cles and Shafts		
	Tool Number	Tool Name	Application	Status	Model
	3250	SUPPORT FRAME	Supports the front wishbone assembly when performing a variety of repair jobs.		VW - T4 Eurovan
	Tool Number	Tool Name	Application	Status	Model
	3283	HUB PULLER	Pulls hub from the axle shaft.		VW - Corrado VR6
	Tool Number	Tool Name	Application	Status	Model
To do	3353	SPECIAL SOCKET - 18mm	SHOCK NUT SOCKET - 18mm Socket with side cut out for torquing front shock absorber nut.		AUDI - A4
7.00	Tool Number	Tool Name	Application	Status	Model
	3424	PRY SOCKET - 5mm	Allows quick and easy extraction of stubborn Strutunits from the clamp in the hub-casting. Also required for easy insertion of the replacement Strut into the hub. Eliminates risk of damage to the hub casting.		AUDI - TT
	Tool Number	Tool Name	Application	Status	Model
	415A	TUBE - 60mm	Timing gear, Various engine, transmission and suspension press operations.		VW, AUDI - AII
	Tool Number	Tool Name	Application	Status	Model
	1117J	MACPHERSON STRUT SPRING COMPRESSOR	Compresses all types of Macpherson style coil springs front and rear. Includes three sets of jaws (2) for 110, 120 and 130mm springs found in most BMW's.		VW, AUDI - AII
2 9	Tool Number	Tool Name	Application	Status	Model
	1117V	MACPHERSON STRUT VICE ADAPTER	This vice adapter holds the Macpherson strut when off the vehicle.	All	VW, AUDI - AII
42-Rear \	<u> Whe</u> el Sus	spension - Ax	les and Shafts		
	Tool Number	Tool Name	Application	Status	Model
	B234MASTER	UNIVERSAL 4 & 5 BOLT HUB PULLER	- • •		AUDI, VW - AII



42-Rear \					
	Tool Number B90T	FRONT WHEEL BEARING PRESS KIT	Application On the Car press kit removes and installs front wheel bearings with wheel on car. Saves time and makes money. Use with #B90-3 or B2345M.	Status	Model AUDI, VW - AII
2	Tool Number B90-3	Tool Name FRONT WHEEL HUB PULLER	Application On the Car press kit removes and installs hub	Status	Model AUDI, VW - Ali
	Tool Number T10205T	Tool Name WHEEL BEARING KIT FOR TOUAREG	Application Used for removing and fitting wheel bearings on Touareg. The assembly tool is used in conjunction with extracter kit #B90T for tourareg.	Status NEW	Model VW - TOUAREG 2003 and earlier,
*	Tool Number T10162	Tool Name XZN SOCKET 18mm	Application Used for removing and installing the wheel bearing/wheel hub unit, rear axle.	Status NEW	Model VW - Touran 2004 and earlier, AUDI A3 2004 and earlier,
	Tool Number T40140	Tool Name BALL JOINT PULLER	Application Used for removal of upper suspension link on Audi R8 2007 and newer.	Status NEW	Model AUDI-R8 2007 an earlier
	Tool Number	Tool Name	Application	Status	Model
	3420	INSTALLATION SLEEVE, WHEEL BRG.	Used to install wheel bearing, rear axle.		BEETLE
	Tool Number KK70-2K	Tool Name UNIVERSAL BEARING PULLER	Application Universal puller for 7, 8 and 9 ball bearings. Grips outer race for easy removal of housing bearings. Includes #KK70-722 arms.	Status	Model AUDI, VW - AII
	Tool Number	Tool Name	Application	Status	Model
0000	KK70-722	BALL BEARING PULLER ARMS	4 arms, 180mm, in length each, 1 spacer ring, good for bearing sizes: 6007, 6008, 6009, 6010, 6013. Use with extractor 70-2.		AUDI, VW - AII
	Tool Number	Tool Name	Application	Status	Model
	2010	SLEEVE	Installs rubber bushing into rear trailing arm.		AUDI - 4000, 5000 1984 and newer, VW - Dasher



Phone: 800-848-6657 Fax: 941-927-1612

Status

NEW

42-Rear Whee	I Sus	pension -	Axles and	Shafts
--------------	-------	-----------	------------------	--------



Tool Number Tool Name WHEEL BEARING T10205 ASSEMBLY KIT

Application Used for removing and fitting wheel bearings on 17" and 18" running gear, and wheel hubs with wheel bearings on 16" running gear. The assembly tool is used in conjunction with hydraulic cylinder VAS6178.

Model **VW - TOUAREG** 2003 and newer

Tires and Alignment -Wheels.



Tool Number Tool Name ADAPTER SET FOR T40073 WHEEL BOLTS

Status Application Used for loosening and tightening anti-theft NEW wheel bolts (Part No.4F0 698 137A)

AUDI-A6 (C6), TT

Model



Tool Number T40004

Tool Name WHEEL LOCK KEY SET

Application Used to remove 10 different versions of wheel lock bolts.

Contans 20 key configurations.

Status NEW

Model ABC (Altenioh, Brink & Co.)



Tool Number T10179

Tool Name INSERT TOOL 18 mm

Application Used for adjustment of rear axle camber.

Status Model **NEW**

VW - Touran. AUDI - A3 2004 and earlier



Tool Number VAG1941

Tool Name FRONT AXLE CAMBER **ADJUSTER**

Application Use to move the subframe to adjust camber.

Status NEW

AUDI B5 Platform, 1996 - 2002



Tool Number Tool Name CAMBER LEVER 3098

Application Adjusts camber front and rear. **Status**

Model AUDI - 4000, 80,

Model

Model

90, Quattro



Tool Number 3270

Tool Name CAMBER ADJUSTER

Application Adjusts front wheel camber. VW Corrado, Passat Golf, Jetta III with VR6 engine.

Status

VW - VR6 engine

46-Brakes - Mechanical



Tool Number T10006A RELEASE TOOL

Tool Name Application BRAKE SERVO

Used for separating brake servo push rod from brake pedal.

Status NEW

Model AUDI. VW - AII

3922 Murdock Ave.



rake	es - Mecha	nical			
1	Tool Number T40065	Tool Name INTERCHANGEABLE HEAD 18 mm	Application Used for removing and installing lower union on brake backplate, left side. Used in conjunction with #VAG1332.	Status NEW	Model AUDI-A6 (C6) 2005 and newer
	Tool Number	Tool Name	Application	Status	Model
	T40066	INTERCHANGEABLE HEAD 18 mm	Used for removing and installing lower union on brake backplate. right side. Used in conjunction with #VAG1332.	NEW	AUDI-A6 (C6) 2005 and newer
	Tool Number	Tool Name	Application	Status	Model
	ST730/20	TORQUE WRENCH - 40-200Nm 14X18mm	Torque wrench with quick adjustment, cut-out, dual signal, dual scale and long term accuracy. Accommodates 14mm X 18mm torque wrench inserts. Use with #VAG1332/1, #T40065 and #T40066.	Status	AUDI, VW - AII
	Tool Number	Tool Name	Application	Status	Model
1	3289	BRAKE PEDAL RELEASE TOOL	Disconnects the brake pedal from the brake booster.		VW - Jetta (VR6)
ke	e <mark>s - Hydra</mark> i				
11	Tool Number T10165	Tool Name RESETTING & EXTRACTING TOOL	Application Used for repairing rear brake caliper. Replaces #3131 and #3272.	NEW NEW	Wodel VW - All 1985 andnewer, VW - All 1992 and newer
eri	ing				
-	Tool Number	Tool Name	Application	Status	Model
	KK128	TIE ROD BALL JOINT PULLERS	Puller for separating tie rod and steering knuckle ball joints without tearing ball joint boots. Sizes available 18x36mm, 23x45mm, 29x60mm, 40x60mm and 46x75mm. Please give ball joint diameter when ordering. Mfg. by Kukko of Germany.	NEW	VW, AUDI - AII
	Tool Number	Tool Name	Application	Status	Model
	T10304	SPLINE SOCKET	Used for turning steering during repairs to electro-mechanical steering box.	NEW	VW - Golf 2004 and earlier, Touran 2004 an earlier, Caddy 2005 and earlier Passat 2006 and earlier, AUDI A3



	Tool Number	Tool Name	Application	Status	Model
	T40056A	SCREWDRIVER TORX-T8	General body repairs, interior For removing and installing steering column trim.	NEW	AUDI-A4 2001 and earlier, A8 2003 and earlie
	Tool Number	Tool Name	Application	Status	Model
	524	STEERING GEAR SPANNER SOCKET	Two pin spanner socket adjusts steering gear, shock tower and remove TDC plug .		AUDI, VW - All 1984 and earlier
	Tool Number	Tool Name	Application	Status	Model
	3369	SUPPORT SLEEVES	Use to support front end when removing or installing the lock carrier on the hood. Also found in kit #AS4741 in section 13-Engine Crankshaft, Pistons.		AUDI - A4, VW - Passat
	Tool Number	Tool Name	Application	Status	Model
	416B	TUBE - 26/37mm	For installing Steering rack housing oil seal.		AUDI, VW - AII
2	Tool Number	Tool Name	Application	Status	Model
<u> </u>	KK204-2	STEERING LOCK SPLINE PULLER	Use to remove the steering wheel lock splined retainer.		VW, AUDI - All from 1996
	Tool Number	Tool Name	Application	Status	Model
	VAG1907	BOLT F/ STEERING CENTERING	Used to center steering rack when installing.		AUDI, VW - AII
lood,	, Lids				
	Tool Number	Tool Name	Application	Status	Model
	T10011	TRUNK LOCK SOCKET INSERT	Used when removing trunk lock cylinder. housing.	NEW	BEETLE
andre -	Tool Number	Tool Name	Application	Status	Model
1	3371	BUMPER ADJUSTMENT	• •		AUDI - A4



Phone: 800-848-6657 Fax: 941-927-1612

<u>66-</u>	66-Body Accessories - Exterior							
		Tool Number	Tool Name	Application	Status	Model		
	/	3107	PRY HOOK	Removes roof molding rain channels. Use		Golf, Jetta		



Tool Number	Tool Name	Application	Status	Model
3107	PRY HOOK	Removes roof molding rain channels. Use with #B277-477		Golf, Jetta 1985 and earlier

70-Trim - Interior, Exterior

Tool Number Tool Name

GUIDE SLEEVE



Tool Number	Tool Name	Application	Status	Model
B2014	PANEL POPPER KIT	Set of 4 panel poppers for removing panels	NEW	AUDI, VW - AII
		and trim on all types of vehicles		

		Λ	1	1
N		ı		K I
-				
	П			

Tool Num	nber Tool Name	Application	Status	Model
B2015	PANEL AND TRIM KIT	Use this 6 piece set of tools to remove panels and trim without damage.	NEW	AUDI, VW - AII



Tool Number	Tool Name	Application	Status	Model
B277-477	PLASTIC WEDGE SET	Use to remove wood and plastic trim pieces, door panels, roof molding rain	NEW	AUDI, VW - AII

pieces, door panels, roof molding rain channels and dashboard without damage.





1111	Tool Number	Tool Name	Application	Status	Model
	AS4750	5-POINT TAMPER	Use on air mass meter elements,	NEW	AUDI, VW - AII
1/2		PROOF (TBI) BIT SET	transmissions Ignition locks		

87-Air Conditioning

T40077



Tool Number	Tool Name	Application	Status	Model
T40051	THRUST PIECE	Used for installing A/C compressor drive sealing ring	NEW	8-cyl. engine, mechanics, Engine BAS, BBK

Malle	

Tool Number	Tool Name	Application	Status	Model
T40072	AC RELEASE TOOL	Used for removing kinematic elements.	NEW	AUDI-A6 2005 and newer



Phone: 800-848-6657 Fax: 941-927-1612

91-Radio	
	Tool Nu B9059M
200	Tool Nu T10057

l Number	Tool Name	Application
59M	MASTER RADIO	Contains all to

Contains all tools needed to removve models from 1990 to the present.

Status Model All- VW and AUDI **NEW**



Tool Number	Tool Name	Application
T10057	RADIO REMOVAL TOOL	Use to releas

REMOVAL KIT.

RADIO REMOVAL TOOL Use to release secure radios from the dash.

Status Model **AUDI - A4, VW -NEW**

ΑII



Tool Number Tool Name 160 RADIO REMOVAL **TOOLS**

Application

Use to remove and install radios.

Status Model

> AUDI, VW - All to 1992



Tool Number 3316

Tool Name RADIO REMOVAL **TOOLS**

Application

Use to remove and install security type radios.

Status NEW

Model

VW - All 1991 and newer

Electrical Wiring



Tool Number Tool Name

WIRE TERMINAL AND B57BG-E

CONNECTOR CRIMPING interchangeble crimping heads. **KIT-ECONOMY**

Application

This kit includes the basic crimper and 3

Status **NEW**

Model

AUDI, VW - AII



Tool Number B57BG-M

Tool Name WIRE TERMINAL AND - MASTER KIT

Application

This kit includes the basic crimper and 5 CONNECTOR CRIMPING interchangeble MAGNETIC crimping heads. Also has a handy one handed wire stripper. Crimps barrel, butt, hex, coaxial, insulated, non-insulate, closed, flag, & cord

Status NEW

AUDI, VW - AII

Model



Tool Number B1594

Tool Name

Application CONNECTOR TEST KIT

Over 100 connectors to Safely probe out different plugs Components and control

end terminals of multiple sizes.

Status **NEW**

Model

AUDI, VW - AII

D-Diagnostics



Tool Number Tool Name PC PASS THRU PCPT

Application Use to diagnose computer control systems. **NEW**

units

PC Computer based software. OEM VW/AUDI Scan Tool, is a multi range control unit scanner covering ECM, PCM, ABS, SRS, HVAC, Immobilizer, Instrument cluster and more

Model **Status**

AUDI. VW - AII 1989 and newer

Page #44 3922 Murdock Ave. Sarasota, FL 34231



D-Diagno	ostics				
4 100 00 00 00 00 00 00 00 00 00 00 00 00	Tool Number DS2020	Tool Name DS2020	Application Complete OEM VW/AUDI Scan Tool, is a multi range control unit scanner covering ECM, PCM, ABS, SRS, HVAC, Immobilizer, Instrument cluster and more for a variety of vehicle makes. Supports activation, basic setting reset, adaptation, Fault codes, and repair information includes multimeter and 4 channel lab scope.	Status NEW	Model AUDI, VW - All 1989 and newer
	Tool Number	Tool Name	Application	Status	Model
	DS2021	DS2021	The DS2021 is a multi range control unit scanner covering ECM, PCM, ABS, SRS, HVAC, Immobilizer, Instrument cluster and more for a variety of vehicle makes. Supports activation, basic setting reset, adaptation, Fault codes, and repair information.	NEW	AUDI, VW - All from 1989 and newer.
	Tool Number	Tool Name	Application	Status	Model
00	DBL800	DEUTRONIC POWER SUPPLY/BATTERY CHARGER	Microprocessor controlled charger/power supply to maintain power levels during programming and diagnostics. Microprocessor controlled charging, measuring and monitoring. Built-in interface for computer, programming unit, printer and large display. Mandatory for programming controllers.	NEW	AUDI, VW - AII 1999 and newer
	Tool Number	Tool Name	Application	Status	Model
Batter Colors of the Colors of	VAG405	MASTERSCAN	The MaxiScan code scanner is an OEM level diagnostic scan tool for most VW/Audis sold worldwide since 1990. Accurate, reliable and easy to use, the Scanner VAG405 is a time saver and a money maker.	NEW	AUDI, VW - AII fom 1998
	Tool Number	Tool Name	Application	Status	Model
	OBD2-BOB	OBD-II BREAK OUT BOX	This J1962 break out box allows access to all wires in the OBD-II / EOBD III Diagnostic Interface This makes it easy to trace CAN Bus faults, Power supply problems and track failed diagnostic controllers.	NEW	All Models from 1996 to the present.
	Tool Number	Tool Name	Application	Status	Model
	M500	GLOW PLUG ANALYZER	Use to test 12 volt glow plug systems in late model diesel engines	NEW	AUDI, VW - AII DIESEL



D-Diagno	stics				
1	Tool Number	Tool Name	Application	Status	Model
	M501	THROTTLE POTENTIOMETER TESTER	Test the throttle potentiometer used in all late model engines.	NEW	All drive by wire models
	Tool Number	Tool Name	Application	Status	Model
	B7205J	TERMINATOR	The Terminator is a superior Logic probe combining the features of a DMM and oscilloscope but simplifying the display for technicians that want to find the pulse but don?t need the to see the trace. Particularly useful for tracing CAN signals.	NEW	AUDI, VW - AII
1363	Tool Number	Tool Name	Application	Status	Model
	B1594	CONNECTOR TEST KIT	Over 100 connectors to Safely probe out different plugs Components and control units	NEW	AUDI, VW - AII
-8:0	Tool Number	Tool Name	Application	Status	Model
	B1630	RESISTANCE SUBSTITUTION BOX	Resistance substitution box allows testing and calibration of dash gauges, injection system sensors, cruise control, and anti theft systems.		AUDI, VW - AII
	Tool Number	Tool Name	Application	Status	Model
	M99	LAMBDA CONTROL TESTER	Open/closed loop tester allows analysis of O2 Lambda feedback loop. Use to set CO level, check oxygen sensor and ECU for proper rich/lean response. Auto senses Titania or Zirconia O2 sensors.		All O2 Sensor Equipped
	Tool Number	Tool Name	Application	Status	Model
	M502	DIESEL FUEL PRESSURE METER	Measures the diesel fuel pressure in high pressure CDI type engines. Measures from the cars fuel pressure sensor.		AUDI, VW - AII PUMPE DIESEL
VC	Tool Number	Tool Name	Application	Status	Model
	B611-0421	COMMON RAIL INJECTOR BACKFLOW TESTER	Use to measure fuel return rate from injectors in common rail diesels. Includes adapters and 6 graduate cylinders and 6 graduated bottles.	NEW	AUDI, VW - AII PUMPE DIESEL

Table of Contents Part Number Index

0		3070	18	3295	33
0	0.4	3077	33	3299	27
01F-321-431A	34	3083	6	3299	20
1		309	34	3299	3
10-203	4	3090	4	3299/1	20
10-203	18	3090	4	3299/1	4
10-208	16	3091	4	3299/1	28
10-222A	4	3092	40	3306A	35
10-222A/1	4	3099	9	3307	22
103-0209	19	3104	32	3309	
1117J	38	3107		3312	30
1117V	38	3107	43	3312	9
1123/1	26				
1123/2	27	3109	35	3312	21
1123/3	27	3151	30	3312	5
1123/4	27	3159	4	3316	44
1318MASTER	26	3176	30	3318	30
1318-R	26	3178	30	3319	35
160	44	3180	5	3341	15
2		3183A	35	3353	38
2010	39	3190A	30	3359	25
2012A	22	3192	32	3362	16
2036	16	3199	18	3365	16
2052	32	3202	6	3366	15
2062	32	3203	19	3369	5
2064	24	3203	6	3369	42
2065A	18	3207	35	3371	42
2065A	24	3212	5	3387	15
2066	24	3212	12	3391	13
2069	37	3212	21	3400	9
2078	17	3214	22	3400	28
2079	9	3217	22	3402	33
2084	9	3235	33	3411	4
2085	19	3240	19	3415	10
2085	6	3240	6	3418	15
20A	25	3241	19	3418	25
20A	1	3242	12	3420	39
244B	36	3243	13	3424	38
244B	1	3247	5	3452	11
244B	33	3250	38	388	35
28DBC	1	3265	9	391	31
3	'	3266	6	4	
	0.4	3268	14	401	1
30-211A	34	3270	40	402	1
3035	25	3273	9	409	32
3042	32	3276	32	409	5
3049A	27	3278	5	409	37
30-506B	34	3283	38	415A	38
30-506B	10	3285	32	415A	1
3059	33	3289	41	416B	42
3067	10				

Table of Contents

Part Number Index

44CD	4	AC4055	0	1/1/70 01/	
416B	1	AS4955	8	KK70-2K	33
416B	34	AS4990	28	KK70-722	39
416B	30	AS4990	17	KK70-722	33
4452	31	AS6050	20	M	
4463	33	В		M500	23
4474	19	B1594	44	M500	45
5		B1594	46	M501	46
5156/1	37	B1630	46	M501	26
521/4	36	B1630	27	M502	24
524	42	B1630	26	M502	46
524	37	B2001	13	M70TE	24
541/1	16	B2001	21	M70TE/1	24
541/5	16	B2014	43	M70TE/2	24
541/6	16	B2015	43	M70TE/2A	24
546	17	B234MASTER	36	M99	46
547	30	B234MASTER	38	M99	26
558	9	B277-477	43	M99	25
A		B3400	28	0	
AS4394	7	B3400	8	OBD2-BOB	26
AS4394	23	B57BG-E	44	OBD2-BOB	45
AS4394	18	B57BG-M	44	P	45
AS4395A	23	B611-0421	23		
	12	B611-0421	46	PCPT	44
AS4395A		B7200	34	S	
AS4430	11	B7205J	26	ST12975	2 5
AS4740	11	B7205J	46	ST12975	
AS4740	22	B7205J	29	ST12975	22
AS4740	7	B90-3	36	ST51-27	25
AS4740	2	B90-3	39	ST730/20	41
AS4741	10	B9059M	44	ST730/20	1
AS4750	43	B90T	39	T	
AS4765	2	B90T	36	T03006	14
AS4765	20		30	T10006A	40
AS4765	13	D		T10008	14
AS4765	7	DBL800	45	T10011	42
AS4765	27	DS2020	45	T10016	14
AS4808	7	DS2021	45	T10020	15
AS4808	3	F		T10027A	31
AS4840	7	FZ22	21	T10027A	29
AS4840	2	FZ23	21	T10029	35
AS4840	10	FZ30	21	T10050	3
AS4840	23	FZ31	21	T10050	25
AS4844	18	FZ41	20		
AS4844	7	FZ42	20	T10053	6 44
AS4844	23	K		T10057	
AS4940	3	KK128	41	T10058	20
AS4940	13	KK128	36	T10060A	3
AS4940	8	KK204-1	36	T10060A	14
AS4955	28	KK204-1 KK204-2	42	T10066	29
AS4955	3	KK70-2K	39	T10068A	12
		NN/ U-2N	39		

Table of Contents Part Number Index

T10069 8 T40067 37 T10070 11 T40068A 22 T10070K 11 T40069 12 T10092 16 T40070 12 T10094A 29 T40071 15 T10094A 17 T40072 43 T10095A 17 T40073 40	
T10070K 11 T40069 12 T10092 16 T40070 12 T10094A 29 T40071 15 T10094A 17 T40072 43	
T10092 16 T40070 12 T10094A 29 T40071 15 T10094A 17 T40072 43	
T10094A 29 T40071 15 T10094A 17 T40072 43	
T10094A 17 T40072 43	
T10095A 29 T40077 43	
T10099 37 T40084 37	
T10099 34 T40098 3	
T10100 3 T40098 20	
T10107A 31 T40098 15	
T10112 29 T40105 31	
T10115 14 T40106 31	
T10162 39 T40140 39	
T10165 41 U	
202000	
T10170	
T40005	
T1020FT 20 V 159	
T4000FT 20 VAG1332/1 2	
T10205T 36 VAG1410 10	
T10304 41 VAG1590 21	
T40001 23 VAG1907 42	
T40001 19 VAG1941 40	
T40001 11 VAG405 45	
T40004 40 VAG-CPK 17	
T40005 13 VAG-CPK 28	
T40009 15 VAS5162 34	
T40009 8	
T40011 14	
T40026 12	
T40028 13	
T40030 8	
T40030 13	
T40030 2	
T40039 18	
T40039 29	
T40046 11	
T40047 8	
T40049 8	
T40050 35	
T40051 43	
T40054 31	
T40054/1-2 31	
T40056A 42	
T40060 12	
T40065 41	
T40066 41	

Porsche Timing Tool Kit

Models 996, 986, 987, 997 M86, M87 Engines 3.4L, 3.6L, 3.8L

Baum Tools Unlimited Inc.introduces an essential kit for aligning and installing camshaft and pistons on late model Porsche models. Also available for earlie model engines such as in 993.

ESSENTIAL TOOLS





#B9612K-Plus

#B9612K - Basic

PORSCHE TIMING KIT M86, M87 Engines 3.4L, 3.6L, 3.8L

Basic Kit includes:

#9595 1 - TDC Alignment Pin #9612 1 - Camshaft Lock #9611 2 - Camshaft Supports

#9634 2 - Camshaft Hold Down Device

Plus kit includes
Piston pin tools
#9608 Alignment tool
#9602 Pin Driver and Extensions





800-520-7715

BAUM TOOLS UNLIMITED INC.

941-927-1414 Intnl" 941-927-1612 Fax PO Box 5867 Sarasota FL 34277-5867

http://www.baumtools.com / sales@baumtools.com





Heavy Duty Hydraulic Hub Remover



#B234MASTER

Hydraulically driven hub puller with adapters for 4 / 5 hole type wheel hubs. Fits most makes and models. On the Car press kit removes and installs regular and ABS type hubs. Includes: Hydraulic and slide hammer drives plus adapters for 4 and 5 lug hubs. Hydraulic press pump available separately.

Covers:

- Mercedes
- BMW
- VW/ Audi
- Porsche
- Volvo
- Toyota/Lexus
- Nissan/Infi nitv
- Honda/Acura
- Other Asian Makes
- Domestic



Baum Tools has what you need to stay ahead in the VW/Audi repair & Service industry.

- Tools
- Diagnostics
- Training

